

## **MECHANICAL WAVES**

**15.1. IDENTIFY:**  $v = f \lambda$ . T = 1/f is the time for one complete vibration. **SET UP:** The frequency of the note one octave higher is 1568 Hz.

EXECUTE: **(a)** 
$$\lambda = \frac{v}{f} = \frac{344 \text{ m/s}}{784 \text{ Hz}} = 0.439 \text{ m}.$$
  $T = \frac{1}{f} = 1.28 \text{ ms}.$   
**(b)**  $\lambda = \frac{v}{f} = \frac{344 \text{ m/s}}{1568 \text{ Hz}} = 0.219 \text{ m}.$ 

- **EVALUATE:** When f is doubled,  $\lambda$  is halved.
- **15.2. IDENTIFY:** The distance between adjacent dots is  $\lambda$ .  $v = f \lambda$ . The long-wavelength sound has the lowest frequency, 20.0 Hz, and the short-wavelength sound has the highest frequency, 20.0 kHz. **SET UP:** For sound in air, v = 344 m/s.

EXECUTE: (a) Red dots:  $\lambda = \frac{v}{f} = \frac{344 \text{ m/s}}{20.0 \text{ Hz}} = 17.2 \text{ m}.$ 

Blue dots: 
$$\lambda = \frac{544 \text{ H/S}}{20.0 \times 10^3 \text{ Hz}} = 0.0172 \text{ m} = 1.72 \text{ cm}.$$

(b) In each case the separation easily can be measured with a meterstick.

(c) Red dots: 
$$\lambda = \frac{v}{f} = \frac{1480 \text{ m/s}}{20.0 \text{ Hz}} = 74.0 \text{ m}.$$

Blue dots:  $\lambda = \frac{1480 \text{ m/s}}{20.0 \times 10^3 \text{ Hz}} = 0.0740 \text{ m} = 7.40 \text{ cm}$ . In each case the separation easily can be measured

with a meterstick, although for the red dots a long tape measure would be more convenient. **EVALUATE:** Larger wavelengths correspond to smaller frequencies. When the wave speed increases, for a given frequency, the wavelength increases.

**15.3. IDENTIFY:**  $v = f \lambda = \lambda/T$ .

**SET UP:** 1.0 h = 3600 s. The crest to crest distance is  $\lambda$ .

EXECUTE: 
$$v = \frac{800 \times 10^3 \text{ m}}{3600 \text{ s}} = 220 \text{ m/s}.$$
  $v = \frac{800 \text{ km}}{1.0 \text{ h}} = 800 \text{ km/h}.$ 

EVALUATE: Since the wave speed is very high, the wave strikes with very little warning.

**15.4. IDENTIFY:**  $f\lambda = v$ 

**SET UP:** 1.0 mm = 0.0010 m

EXECUTE: 
$$f = \frac{v}{\lambda} = \frac{1500 \text{ m/s}}{0.0010 \text{ m}} = 1.5 \times 10^6 \text{ Hz}$$

EVALUATE: The frequency is much higher than the upper range of human hearing.

**15.5. IDENTIFY:** We want to relate the wavelength and frequency for various waves. **SET UP:** For waves  $v = f \lambda$ .

<sup>©</sup> Copyright 2012 Pearson Education, Inc. All rights reserved. This material is protected under all copyright laws as they currently exist. No portion of this material may be reproduced, in any form or by any means, without permission in writing from the publisher.

EXECUTE: (a) v = 344 m/s. For f = 20,000 Hz,  $\lambda = \frac{v}{f} = \frac{344 \text{ m/s}}{20,000 \text{ Hz}} = 1.7$  cm. For f = 20 Hz,  $\lambda = \frac{v}{f} = \frac{344 \text{ m/s}}{20 \text{ Hz}} = 17$  m. The range of wavelengths is 1.7 cm to 17 m. (b)  $v = c = 3.00 \times 10^8$  m/s. For  $\lambda = 700$  nm,  $f = \frac{c}{\lambda} = \frac{3.00 \times 10^8 \text{ m/s}}{700 \times 10^{-9} \text{ m}} = 4.3 \times 10^{14}$  Hz. For  $\lambda = 400$  nm,  $f = \frac{c}{\lambda} = \frac{3.00 \times 10^8 \text{ m/s}}{400 \times 10^{-9} \text{ m}} = 7.5 \times 10^{14}$  Hz. The range of frequencies for visible light is  $4.3 \times 10^{14}$  Hz to  $7.5 \times 10^{14}$  Hz. (c) v = 344 m/s.  $\lambda = \frac{v}{f} = \frac{344 \text{ m/s}}{23 \times 10^3 \text{ Hz}} = 1.5$  cm. (d) v = 1480 m/s.  $\lambda = \frac{v}{f} = \frac{1480 \text{ m/s}}{23 \times 10^3 \text{ Hz}} = 6.4$  cm.

**EVALUATE:** For a given v, a larger f corresponds to smaller  $\lambda$ . For the same f,  $\lambda$  increases when v increases.

**15.6. IDENTIFY:** The fisherman observes the amplitude, wavelength, and period of the waves. **SET UP:** The time from the highest displacement to lowest displacement is T/2. The distance from highest displacement to lowest displacement is 2*A*. The distance between wave crests is  $\lambda$ , and the speed of the waves is  $v = f \lambda = \lambda/T$ .

EXECUTE: (a) 
$$T = 2(2.5 \text{ s}) = 5.0 \text{ s}.$$
  $\lambda = 6.0 \text{ m}.$   $v = \frac{6.0 \text{ m}}{5.0 \text{ s}} = 1.2 \text{ m/s}.$ 

**(b)** A = (0.62 m)/2 = 0.31 m

(c) The amplitude becomes 0.15 m but the wavelength, period and wave speed are unchanged. **EVALUATE:** The wavelength, period and wave speed are independent of the amplitude of the wave.

15.7. **IDENTIFY:** Use Eq. (15.1) to calculate v. T = 1/f and k is defined by Eq. (15.5). The general form of the wave function is given by Eq. (15.8), which is the equation for the transverse displacement. SET UP: v = 8.00 m/s, A = 0.0700 m,  $\lambda = 0.320 \text{ m}$ EXECUTE: (a)  $v = f\lambda$  so  $f = v/\lambda = (8.00 \text{ m/s})/(0.320 \text{ m}) = 25.0 \text{ Hz}$ T = 1/f = 1/25.0 Hz = 0.0400 s  $k = 2\pi/\lambda = 2\pi \text{ rad}/0.320 \text{ m} = 19.6 \text{ rad/m}$ (b) For a wave traveling in the -x-direction,  $y(x, t) = A\cos 2\pi (x/\lambda + t/T)$  (Eq. (15.8).) At x = 0,  $y(0, t) = A \cos 2\pi (t/T)$ , so y = A at t = 0. This equation describes the wave specified in the problem. Substitute in numerical values:  $y(x, t) = (0.0700 \text{ m})\cos(2\pi(x/0.320 \text{ m} + t/0.0400 \text{ s})).$ Or,  $y(x, t) = (0.0700 \text{ m})\cos((19.6 \text{ m}^{-1})x + (157 \text{ rad/s})t)$ . (c) From part (b),  $y = (0.0700 \text{ m})\cos(2\pi(x/0.320 \text{ m} + t/0.0400 \text{ s}))$ . Plug in x = 0.360 m and t = 0.150 s:  $y = (0.0700 \text{ m})\cos(2\pi(0.360 \text{ m}/0.320 \text{ m} + 0.150 \text{ s}/0.0400 \text{ s}))$  $y = (0.0700 \text{ m})\cos[2\pi(4.875 \text{ rad})] = +0.0495 \text{ m} = +4.95 \text{ cm}$ (d) In part (c) t = 0.150 s. y = A means  $\cos(2\pi(x/\lambda + t/T)) = 1$  $\cos \theta = 1$  for  $\theta = 0, 2\pi, 4\pi, ... = n(2\pi)$  or n = 0, 1, 2, ...So y = A when  $2\pi(x/\lambda + t/T) = n(2\pi)$  or  $x/\lambda + t/T = n$  $t = T(n - x/\lambda) = (0.0400 \text{ s})(n - 0.360 \text{ m}/0.320 \text{ m}) = (0.0400 \text{ s})(n - 1.125)$ 

For n = 4, t = 0.1150 s (before the instant in part (c))

For n = 5, t = 0.1550 s (the first occurrence of y = A after the instant in part (c)). Thus the elapsed time is 0.1550 s - 0.1500 s = 0.0050 s.

**EVALUATE:** Part (d) says y = A at 0.115 s and next at 0.155 s; the difference between these two times is 0.040 s, which is the period. At t = 0.150 s the particle at x = 0.360 m is at y = 4.95 cm and traveling upward. It takes T/4 = 0.0100 s for it to travel from y = 0 to y = A, so our answer of 0.0050 s is reasonable.

**15.8.** IDENTIFY: Compare y(x, t) given in the problem to the general form of Eq. (15.4). f = 1/T and  $v = f\lambda$ SET UP: The comparison gives A = 6.50 mm,  $\lambda = 28.0$  cm and T = 0.0360 s.

**EXECUTE:** (a) 6.50 mm

**(b)** 28.0 cm

(c) 
$$f = \frac{1}{0.0360 \text{ s}} = 27.8 \text{ Hz}$$

(d) v = (0.280 m)(27.8 Hz) = 7.78 m/s

(e) Since there is a minus sign in front of the t/T term, the wave is traveling in the +x-direction. EVALUATE: The speed of propagation does not depend on the amplitude of the wave.

**15.9. IDENTIFY:** Evaluate the partial derivatives and see if Eq. (15.12) is satisfied.

SET UP: 
$$\frac{\partial}{\partial x}\cos(kx+\omega t) = -k\sin(kx+\omega t)$$
.  $\frac{\partial}{\partial t}\cos(kx+\omega t) = -\omega\sin(kx+\omega t)$ .  
 $\frac{\partial}{\partial t}\sin(kx+\omega t) = k\cos(kx+\omega t)$ .  $\frac{\partial}{\partial t}\sin(kx+\omega t) = \omega\cos(kx+\omega t)$ .  
EXECUTE: (a)  $\frac{\partial^2 y}{\partial x^2} = -Ak^2\cos(kx+\omega t)$ .  $\frac{\partial^2 y}{\partial t^2} = -A\omega^2\cos(kx+\omega t)$ . Eq. (15.12) is satisfied, if  $v = \omega/k$ .  
(b)  $\frac{\partial^2 y}{\partial x^2} = -Ak^2\sin(kx+\omega t)$ .  $\frac{\partial^2 y}{\partial t^2} = -A\omega^2\sin(kx+\omega t)$ . Eq. (15.12) is satisfied, if  $v = \omega/k$ .  
(c)  $\frac{\partial y}{\partial x} = -kA\sin(kx)$ .  $\frac{\partial^2 y}{\partial x^2} = -k^2A\cos(kx)$ .  $\frac{\partial y}{\partial t} = -\omega A\sin(\omega t)$ .  $\frac{\partial^2 y}{\partial t^2} = -\omega^2A\cos(\omega t)$ . Eq. (15.12) is not satisfied.

satisfied.

(d) 
$$v_y = \frac{\partial y}{\partial t} = \omega A \cos(kx + \omega t).$$
  $a_y = \frac{\partial^2 y}{\partial t^2} = -A\omega^2 \sin(kx + \omega t)$ 

**EVALUATE:** The functions  $\cos(kx + \omega t)$  and  $\sin(kx + \omega t)$  differ only in phase.

**15.10. IDENTIFY:** The general form of the wave function for a wave traveling in the -x-direction is given by Eq. (15.8). The time for one complete cycle to pass a point is the period *T* and the number that pass per second is the frequency *f*. The speed of a crest is the wave speed *v* and the maximum speed of a particle in the medium is  $v_{\text{max}} = \omega A$ .

SET UP: Comparison to Eq. (15.8) gives A = 3.75 cm, k = 0.450 rad/cm and  $\omega = 5.40$  rad/s.

EXECUTE: (a) 
$$T = \frac{2\pi \text{ rad}}{\omega} = \frac{2\pi \text{ rad}}{5.40 \text{ rad/s}} = 1.16 \text{ s.}$$
 In one cycle a wave crest travels a distance

$$\lambda = \frac{2\pi \text{ rad}}{k} = \frac{2\pi \text{ rad}}{0.450 \text{ rad/cm}} = 0.140 \text{ m}$$

(b) k = 0.450 rad/cm. f = 1/T = 0.862 Hz = 0.862 waves/second.

(c)  $v = f\lambda = (0.862 \text{ Hz})(0.140 \text{ m}) = 0.121 \text{ m/s}.$   $v_{\text{max}} = \omega A = (5.40 \text{ rad/s})(3.75 \text{ cm}) = 0.202 \text{ m/s}.$ 

**EVALUATE:** The transverse velocity of the particles in the medium (water) is not the same as the velocity of the wave.

**15.11. IDENTIFY** and **SET UP:** Read *A* and *T* from the graph. Apply Eq. (15.4) to determine  $\lambda$  and then use Eq. (15.1) to calculate *v*.

**EXECUTE:** (a) The maximum y is 4 mm (read from graph).

(b) For either x the time for one full cycle is 0.040 s; this is the period.

(c) Since y = 0 for x = 0 and t = 0 and since the wave is traveling in the +x-direction then  $y(x, t) = A \sin[2\pi(t/T - x/\lambda)]$ . (The phase is different from the wave described by Eq. (15.4); for that wave y = A for x = 0, t = 0.) From the graph, if the wave is traveling in the +x-direction and if x = 0 and x = 0.090 m are within one wavelength the peak at t = 0.01 s for x = 0 moves so that it occurs at t = 0.035 s (read from graph so is approximate) for x = 0.090 m. The peak for x = 0 is the first peak past t = 0 so corresponds to the first maximum in  $\sin[2\pi(t/T - x/\lambda)]$  and hence occurs at  $2\pi(t/T - x/\lambda) = \pi/2$ . If this same peak moves to  $t_1 = 0.035$  s at  $x_1 = 0.090$  m, then  $2\pi(t/T - x/\lambda) = \pi/2.$ Solve for  $\lambda$ :  $t_1/T - x_1/\lambda = 1/4$  $x_1/\lambda = t_1/T - 1/4 = 0.035 \text{ s}/0.040 \text{ s} - 0.25 = 0.625$  $\lambda = x_1/0.625 = 0.090 \text{ m}/0.625 = 0.14 \text{ m}.$ Then  $v = f \lambda = \lambda/T = 0.14 \text{ m}/0.040 \text{ s} = 3.5 \text{ m/s}.$ (d) If the wave is traveling in the -x-direction, then  $y(x, t) = A\sin(2\pi(t/T + x/\lambda))$  and the peak at t = 0.050 s for x = 0 corresponds to the peak at  $t_1 = 0.035$  s for  $x_1 = 0.090$  m. This peak at x = 0 is the second peak past the origin so corresponds to  $2\pi(t/T + x/\lambda) = 5\pi/2$ . If this same peak moves to  $t_1 = 0.035$  s for  $x_1 = 0.090$  m, then  $2\pi(t_1/T + x_1/\lambda) = 5\pi/2$ .  $t_1/T + x_1/\lambda = 5/4$  $x_1/\lambda = 5/4 - t_1/T = 5/4 - 0.035 \text{ s}/0.040 \text{ s} = 0.375$  $\lambda = x_1/0.375 = 0.090 \text{ m}/0.375 = 0.24 \text{ m}.$ Then  $v = f \lambda = \lambda/T = 0.24$  m/0.040 s = 6.0 m/s.

**EVALUATE:** (e) No. Wouldn't know which point in the wave at x = 0 moved to which point at x = 0.090 m.

**15.12.** IDENTIFY: 
$$v_y = \frac{\partial y}{\partial t}$$
.  $v = f\lambda = \lambda/T$ .

SET UP: 
$$\frac{\partial}{\partial t} A \cos\left(\frac{2\pi}{\lambda}(x-vt)\right) = +A\left(\frac{2\pi v}{\lambda}\right) \sin\left(\frac{2\pi}{\lambda}(x-vt)\right)$$
  
EXECUTE: (a)  $A \cos 2\pi \left(\frac{x}{\lambda} - \frac{t}{T}\right) = +A \cos\frac{2\pi}{\lambda} \left(x - \frac{\lambda}{T}t\right) = +A \cos\frac{2\pi}{\lambda}(x-vt)$  where  $\frac{\lambda}{T} = \lambda f = v$  has been used.

**(b)** 
$$v_y = \frac{\partial y}{\partial t} = \frac{2\pi v}{\lambda} A \sin \frac{2\pi}{\lambda} (x - vt)$$

(c) The speed is the greatest when the sine is 1, and that speed is  $2\pi v A/\lambda$ . This will be equal to v if  $A = \lambda/2\pi$ , less than v if  $A < \lambda/2\pi$  and greater than v if  $A > \lambda/2\pi$ .

**EVALUATE:** The propagation speed applies to all points on the string. The transverse speed of a particle of the string depends on both *x* and *t*.

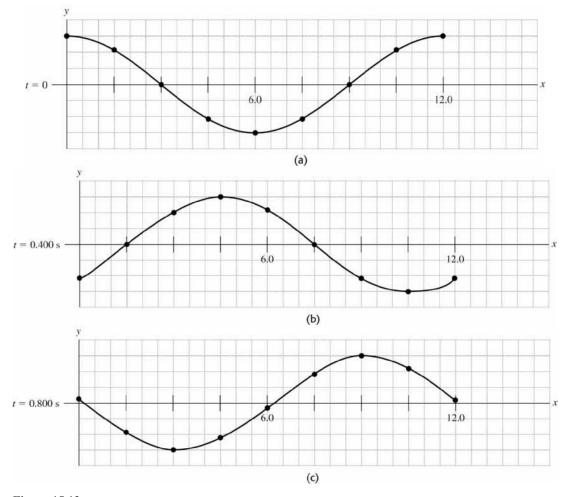
**15.13. IDENTIFY:** Follow the procedure specified in the problem. **SET UP:** For  $\lambda$  and x in cm, v in cm/s and t in s, the argument of the cosine is in radians.

**EXECUTE:** (a) t = 0:

LALCOIL	(a) i = 0	•							
<i>x</i> (cm)	0.00	1.50	3.00	4.50	6.00	7.50	9.00	10.50	12.00
y(cm)	0.300	0.212	0	-0.212	-0.300	-0.212	0	0.212	0.300
The graph is shown in Figure 15.13a.									
<b>(b)</b> (i) $t = 0.400$ s:									
<i>x</i> (cm)	0.00	1.50	3.00	4.50	6.00	7.50	9.00	10.50	12.00
y(cm)	-0.221	-0.0131	0.203	0.300	0.221	0.0131	-0.203	-0.300	-0.221
The graph is shown in Figure 15.13b.									
(ii) $t = 0.800$ s:									
<i>x</i> (cm)	0.00	1.50	3.00	4.50	6.00	7.50	9.00	10.50	12.00
y(cm)	0.0262	-0.193	-0.300	-0.230	-0.0262	0.193	0.300	0.230	0.0262
The graph is shown in Figure 15.13c									

The graph is shown in Figure 15.13c.

(iii) The graphs show that the wave is traveling in the +x-direction.



**EVALUATE:** We know that Eq. (15.3) is for a wave traveling in the +x-direction, and y(x, t) is derived from this. This is consistent with the direction of propagation we deduced from our graph.



**15.14. IDENTIFY:**  $v_v$  and  $a_v$  are given by Eqs. (15.9) and (15.10).

SET UP: The sign of  $v_y$  determines the direction of motion of a particle on the string. If  $v_y = 0$  and  $a_y \neq 0$  the speed of the particle is increasing. If  $v_y \neq 0$ , the particle is speeding up if  $v_y$  and  $a_y$  have the same sign and slowing down if they have opposite signs.

**EVALUATE:** (a) The graphs are given in Figure 15.14.

(b) (i)  $v_y = \omega A \sin(0) = 0$  and the particle is instantaneously at rest.  $a_y = -\omega^2 A \cos(0) = -\omega^2 A$  and the particle is speeding up.

(ii)  $v_y = \omega A \sin(\pi/4) = \omega A/\sqrt{2}$ , and the particle is moving up.  $a_y = -\omega^2 A \cos(\pi/4) = -\omega^2 A/\sqrt{2}$ , and the particle is slowing down ( $v_y$  and  $a_y$  have opposite sign).

(iii)  $v_y = \omega A \sin(\pi/2) = \omega A$  and the particle is moving up.  $a_y = -\omega^2 A \cos(\pi/2) = 0$  and the particle is instantaneously not accelerating.

(iv)  $v_y = \omega A \sin(3\pi/4) = \omega A/\sqrt{2}$ , and the particle is moving up.  $a_y = -\omega^2 A \cos(3\pi/4) = \omega^2 A/\sqrt{2}$ , and the particle is speeding up.

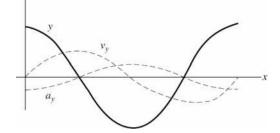
(v)  $v_y = \omega A \sin(\pi) = 0$  and the particle is instantaneously at rest.  $a_y = -\omega^2 A \cos(\pi) = \omega^2 A$  and the particle is speeding up.

(vi)  $v_y = \omega A \sin(5\pi/4) = -\omega A/\sqrt{2}$  and the particle is moving down.  $a_y = -\omega^2 A \cos(5\pi/4) = \omega^2 A/\sqrt{2}$  and the particle is slowing down ( $v_y$  and  $a_y$  have opposite sign).

(vii)  $v_y = \omega A \sin(3\pi/2) = -\omega A$  and the particle is moving down.  $a_y = -\omega^2 A \cos(3\pi/2) = 0$  and the particle is instantaneously not accelerating.

(viii)  $v_y = \omega A \sin(7\pi/4) = -\omega A/\sqrt{2}$ , and the particle is moving down.  $a_y = -\omega^2 A \cos(7\pi/4) = -\omega^2 A/\sqrt{2}$ and the particle is speeding up ( $v_y$  and  $a_y$  have the same sign).

**EVALUATE:** At t = 0 the wave is represented by Figure 15.10a in the textbook: point (i) in the problem corresponds to the origin, and points (ii)–(viii) correspond to the points in the figure labeled 1–7. Our results agree with what is shown in the figure.



#### Figure 15.14

**15.15. IDENTIFY** and **SET UP:** Use Eq. (15.13) to calculate the wave speed. Then use Eq. (15.1) to calculate the wavelength.

**EXECUTE:** (a) The tension *F* in the rope is the weight of the hanging mass:

 $F = mg = (1.50 \text{ kg})(9.80 \text{ m/s}^2) = 14.7 \text{ N}$ 

$$v = \sqrt{F/\mu} = \sqrt{14.7 \text{ N}/(0.0550 \text{ kg/m})} = 16.3 \text{ m/s}$$

**(b)**  $v = f \lambda$  so  $\lambda = v/f = (16.3 \text{ m/s})/120 \text{ Hz} = 0.136 \text{ m}.$ 

(c) EVALUATE:  $v = \sqrt{F/\mu}$ , where F = mg. Doubling *m* increases *v* by a factor of  $\sqrt{2}$ .  $\lambda = v/f$ . *f* remains 120 Hz and *v* increases by a factor of  $\sqrt{2}$ , so  $\lambda$  increases by a factor of  $\sqrt{2}$ .

**15.16. IDENTIFY:** The frequency and wavelength determine the wave speed and the wave speed depends on the tension.

**SET UP:** 
$$v = \sqrt{\frac{F}{\mu}}$$
.  $\mu = m/L$ .  $v = f\lambda$ .

EXECUTE: 
$$F = \mu v^2 = \mu (f \lambda)^2 = \frac{0.120 \text{ kg}}{2.50 \text{ m}} ([40.0 \text{ Hz}][0.750 \text{ m}])^2 = 43.2 \text{ N}$$

EVALUATE: If the frequency is held fixed, increasing the tension will increase the wavelength.15.17. IDENTIFY: The speed of the wave depends on the tension in the wire and its mass density. The target variable is the mass of the wire of known length.

**SET UP:** 
$$v = \sqrt{\frac{F}{\mu}}$$
 and  $\mu = m/L$ 

EXECUTE: First find the speed of the wave:  $v = \frac{3.80 \text{ m}}{0.0492 \text{ s}} = 77.24 \text{ m/s}.$   $v = \sqrt{\frac{F}{\mu}}.$ 

$$\mu = \frac{F}{v^2} = \frac{(54.0 \text{ kg})(9.8 \text{ m/s}^2)}{(77.24 \text{ m/s})^2} = 0.08870 \text{ kg/m}.$$
 The mass of the wire is  
$$m = \mu L = (0.08870 \text{ kg/m})(3.80 \text{ m}) = 0.337 \text{ kg}.$$

EVALUATE: This mass is 337 g, which is a bit large for a wire 3.80 m long. It must be fairly thick.

**IDENTIFY:** For transverse waves on a string,  $v = \sqrt{F/\mu}$ . The general form of the equation for waves 15.18. traveling in the +x-direction is  $y(x, t) = A\cos(kx - \omega t)$ . For waves traveling in the -x-direction it is  $v(x, t) = A\cos(kx + \omega t), \quad v = \omega/k.$ 

SET UP: Comparison to the general equation gives A = 8.50 mm, k = 172 rad/m and  $\omega = 4830$  rad/s. The string has mass 0.00128 kg and  $\mu = m/L = 0.000850$  kg/m.

EXECUTE: (a)  $v = \frac{\omega}{k} = \frac{4830 \text{ rad/s}}{172 \text{ rad/m}} = 28.08 \text{ m/s}.$   $t = \frac{d}{v} = \frac{1.50 \text{ m}}{28.08 \text{ m/s}} = 0.0534 \text{ s} = 53.4 \text{ ms}.$ **(b)**  $W = F = \mu v^2 = (0.000850 \text{ kg/m})(28.08 \text{ m/s})^2 = 0.670 \text{ N}.$ (c)  $\lambda = \frac{2\pi \text{ rad}}{k} = \frac{2\pi \text{ rad}}{172 \text{ rad/m}} = 0.0365 \text{ m}$ . The number of wavelengths along the length of the string is  $\frac{1.50 \text{ m}}{0.0365 \text{ m}} = 41.1.$ 

(d) For a wave traveling in the opposite direction,  $y(x, t) = (8.50 \text{ mm})\cos([172 \text{ rad/m}]x + [4830 \text{ rad/s}]t)$ . **EVALUATE:** We have assumed that the tension in the string is constant and equal to *W*. This is reasonable since  $W \gg 0.0125$  N, so the weight of the string has a negligible effect on the tension.

**IDENTIFY:** For transverse waves on a string,  $v = \sqrt{F/\mu}$ .  $v = f \lambda$ . 15.19.

SET UP: The wire has  $\mu = m/L = (0.0165 \text{ kg})/(0.750 \text{ m}) = 0.0220 \text{ kg/m}.$ 

EXECUTE: (a)  $v = f \lambda = (875 \text{ Hz})(3.33 \times 10^{-2} \text{ m}) = 29.1 \text{ m/s}$ . The tension is

 $F = \mu v^2 = (0.0220 \text{ kg/m})(29.1 \text{ m/s})^2 = 18.6 \text{ N}.$ 

**(b)** 
$$v = 29.1 \text{ m/s}$$

EVALUATE: If  $\lambda$  is kept fixed, the wave speed and the frequency increase when the tension is increased.

**IDENTIFY:** Apply  $\Sigma F_v = 0$  to determine the tension at different points of the rope.  $v = \sqrt{F/\mu}$ . 15.20.

SET UP: From Example 15.3,  $m_{\text{samples}} = 20.0 \text{ kg}$ ,  $m_{\text{rope}} = 2.00 \text{ kg}$  and  $\mu = 0.0250 \text{ kg/m}$ .

EXECUTE: (a) The tension at the bottom of the rope is due to the weight of the load, and the speed is the same 88.5m/s as found in Example 15.3.

(b) The tension at the middle of the rope is  $(21.0 \text{ kg})(9.80 \text{ m/s}^2) = 205.8 \text{ N}$  and the wave speed is 90.7 m/s.

(c) The tension at the top of the rope is  $(22.0 \text{ kg})(9.80 \text{ m/s}^2) = 215.6 \text{ N}$  and the speed is 92.9 m/s. (See Challenge Problem (15.84) for the effects of varying tension on the time it takes to send signals.) EVALUATE: The tension increases toward the top of the rope, so the wave speed increases from the bottom of the rope to the top of the rope.

**IDENTIFY:**  $v = \sqrt{F/\mu}$ .  $v = f \lambda$ . The general form for y(x, t) is given in Eq. (15.4), where T = 1/f. 15.21.

Eq. (15.10) says that the maximum transverse acceleration is  $a_{\text{max}} = \omega^2 A = (2\pi f)^2 A$ . **SET UP:**  $\mu = 0.0500 \text{ kg/m}$ 

EXECUTE: (a)  $v = \sqrt{F/\mu} = \sqrt{(5.00 \text{ N})/(0.0500) \text{ kg/m}} = 10.0 \text{ m/s}$ **(b)**  $\lambda = v/f = (10.0 \text{ m/s})/(40.0 \text{ Hz}) = 0.250 \text{ m}$ 

(c)  $v(x, t) = A \cos(kx - \omega t)$ .  $k = 2\pi/\lambda = 8.00\pi$  rad/m;  $\omega = 2\pi f = 80.0\pi$  rad/s.

 $y(x, t) = (3.00 \text{ cm})\cos[\pi (8.00 \text{ rad/m})x - (80.0\pi \text{ rad/s})t]$ 

(d)  $v_v = +A\omega \sin(kx - \omega t)$  and  $a_v = -A\omega^2 \cos(kx - \omega t)$ .  $a_{v, \max} = A\omega^2 = A(2\pi f)^2 = 1890 \text{ m/s}^2$ .

(e)  $a_{y,\text{max}}$  is much larger than g, so it is a reasonable approximation to ignore gravity.

**EVALUATE:** y(x, t) in part (c) gives y(0, 0) = A, which does correspond to the oscillator having maximum upward displacement at t = 0.

**IDENTIFY:** Apply Eq. (15.25). 15.22. **SET UP:**  $\omega = 2\pi f$ .  $\mu = m/L$ .

EXECUTE: **(a)** 
$$P_{\text{av}} = \frac{1}{2} \sqrt{\mu F} \omega^2 A^2$$
.  
 $P_{\text{av}} = \frac{1}{2} \sqrt{\left(\frac{3.00 \times 10^{-3} \text{ kg}}{0.80 \text{ m}}\right)} (25.0 \text{ N}) (2\pi (120.0 \text{ Hz}))^2 (1.6 \times 10^{-3} \text{ m})^2} = 0.223 \text{ W} \text{ or } 0.22 \text{ W to two figures.}$ 

(b)  $P_{av}$  is proportional to  $A^2$ , so halving the amplitude quarters the average power, to 0.056 W. **EVALUATE:** The average power is also proportional to the square of the frequency.

**15.23. IDENTIFY:** The average power carried by the wave depends on the mass density of the wire and the tension in it, as well as on the square of both the frequency and amplitude of the wave (the target variable).

SET UP: 
$$P_{av} = \frac{1}{2}\sqrt{\mu F}\omega^2 A^2, \quad v = \sqrt{\frac{F}{\mu}}.$$

EXECUTE: Solving  $P_{av} = \frac{1}{2}\sqrt{\mu F}\omega^2 A^2$  for A gives  $A = \left(\frac{2P_{av}}{\omega^2\sqrt{\mu F}}\right)^{1/2}$ .  $P_{av} = 0.365$  W.  $\omega = 2\pi f = 2\pi (69.0 \text{ Hz}) = 433.5 \text{ rad/s}$ . The tension is F = 94.0 N and  $v = \sqrt{\frac{F}{E}}$  so

$$\omega = 2\pi f = 2\pi (69.0 \text{ Hz}) = 433.5 \text{ rad/s}. \text{ Ine tension is } F = 94.0 \text{ N} \text{ and } v = \sqrt{\frac{\mu}{\mu}} \text{ so}$$
$$\mu = \frac{F}{v^2} = \frac{94.0 \text{ N}}{(492 \text{ m/s})^2} = 3.883 \times 10^{-4} \text{ kg/m}.$$
$$A = \left(\frac{2(0.365 \text{ W})}{(433.5 \text{ rad/s})^2 \sqrt{(3.883 \times 10^{-4} \text{ kg/m})(94.0 \text{ N})}}\right)^{1/2} = 4.51 \times 10^{-3} \text{ m} = 4.51 \text{ mm}$$

**EVALUATE:** Vibrations of strings and wires normally have small amplitudes, which this wave does.

**15.24. IDENTIFY:** The average power (the target variable) is proportional to the square of the frequency of the wave and therefore it is inversely proportional to the square of the wavelength.

SET UP: 
$$P_{av} = \frac{1}{2}\sqrt{\mu F}\omega^2 A^2$$
 where  $\omega = 2\pi f$ . The wave speed is  $v = \sqrt{\frac{F}{\mu}}$ .  
EXECUTE:  $\omega = 2\pi f = 2\pi \frac{v}{\lambda} = \frac{2\pi}{\lambda}\sqrt{\frac{F}{\mu}}$  so  $P_{av} = \frac{1}{2}\sqrt{\mu F}\frac{4\pi^2}{\lambda^2}\left(\frac{F}{\mu}\right)A^2$ . This shows that  $P_{av}$  is proportional to  $\frac{1}{\lambda}$ . Therefore  $P_{av}\lambda_1^2 = P_{av}\lambda_2^2$  and  $P_{av} = P_{av}\left(\frac{\lambda_1}{\lambda}\right)^2 = (0.400 \text{ W})\left(\frac{\lambda_1}{\lambda}\right)^2 = 0.100 \text{ W}$ .

to 
$$\frac{1}{\lambda^2}$$
. Therefore  $P_{av,1}\lambda_1^2 = P_{av,2}\lambda_2^2$  and  $P_{av,2} = P_{av,1}\left(\frac{\lambda_1}{\lambda_2}\right) = (0.400 \text{ W})\left(\frac{\lambda_1}{2\lambda_1}\right) = 0.100 \text{ W}.$ 

**EVALUATE:** The wavelength is increased by a factor of 2, so the power is decreased by a factor of  $2^2 = 4$ .

**15.25.** IDENTIFY: For a point source,  $I = \frac{P}{4\pi r^2}$  and  $\frac{I_1}{I_2} = \frac{r_2^2}{r_1^2}$ .

SET UP: 
$$1 \mu W = 10^{-6} W$$
  
EXECUTE: (a)  $r_2 = r_1 \sqrt{\frac{I_1}{I_2}} = (30.0 \text{ m}) \sqrt{\frac{10.0 \text{ W/m}^2}{1 \times 10^{-6} \text{ W/m}^2}} = 95 \text{ km}$   
(b)  $\frac{I_2}{I_3} = \frac{r_3^2}{r_2^2}$ , with  $I_2 = 1.0 \,\mu \text{W/m}^2$  and  $r_3 = 2r_2$ .  $I_3 = I_2 \left(\frac{r_2}{r_3}\right)^2 = I_2/4 = 0.25 \,\mu \text{W/m}^2$   
(c)  $P = I(4\pi r^2) = (10.0 \text{ W/m}^2)(4\pi)(30.0 \text{ m})^2 = 1.1 \times 10^5 \text{ W}$ 

**EVALUATE:** These are approximate calculations, that assume the sound is emitted uniformly in all directions and that ignore the effects of reflection, for example reflections from the ground.

**15.26. IDENTIFY:** Apply Eq. (15.26).  
**SET UP:** 
$$I_1 = 0.11 \text{ W/m}^2$$
.  $r_1 = 7.5 \text{ m}$ . Set  $I_2 = 1.0 \text{ W/m}^2$  and solve for  $r_2$ .

EXECUTE:  $r_2 = r_1 \sqrt{\frac{I_1}{I_2}} = (7.5 \text{ m}) \sqrt{\frac{0.11 \text{ W/m}^2}{1.0 \text{ W/m}^2}} = 2.5 \text{ m}$ , so it is possible to move

 $r_1 - r_2 = 7.5 \text{ m} - 2.5 \text{ m} = 5.0 \text{ m}$  closer to the source.

**EVALUATE:** *I* increases as the distance *r* of the observer from the source decreases.

**15.27. IDENTIFY:** and **SET UP:** Apply Eq. (15.26) to relate *I* and *r*.

Power is related to intensity at a distance r by  $P = I(4\pi r^2)$ . Energy is power times time.

**EXECUTE:** (a)  $I_1 r_1^2 = I_2 r_2^2$ 

$$I_2 = I_1(r_1/r_2)^2 = (0.026 \text{ W/m}^2)(4.3 \text{ m/}3.1 \text{ m})^2 = 0.050 \text{ W/m}^2$$

**(b)** 
$$P = 4\pi r^2 I = 4\pi (4.3 \text{ m})^2 (0.026 \text{ W/m}^2) = 6.04 \text{ W}$$

Energy =  $Pt = (6.04 \text{ W})(3600 \text{ s}) = 2.2 \times 10^4 \text{ J}$ 

**EVALUATE:** We could have used r = 3.1 m and I = 0.050 W/m<sup>2</sup> in  $P = 4\pi r^2 I$  and would have obtained the same *P*. Intensity becomes less as *r* increases because the radiated power spreads over a sphere of larger area.

**15.28. IDENTIFY:** The tension and mass per unit length of the rope determine the wave speed. Compare y(x, t) given in the problem to the general form given in Eq. (15.8).  $v = \omega/k$ . The average power is given by Eq. (15.25).

SET UP: Comparison with Eq. (15.8) gives A = 2.30 mm, k = 6.98 rad/m and  $\omega = 742$  rad/s. EXECUTE: (a) A = 2.30 mm

(b) 
$$f = \frac{\omega}{2\pi} = \frac{742 \text{ rad/s}}{2\pi} = 118 \text{ Hz.}$$
  
(c)  $\lambda = \frac{2\pi}{k} = \frac{2\pi}{6.98 \text{ rad/m}} = 0.90 \text{ m}$   
(d)  $v = \frac{\omega}{k} = \frac{742 \text{ rad/s}}{6.98 \text{ rad/m}} = 106 \text{ m/s}$ 

(e) The wave is traveling in the -x-direction because the phase of y(x, t) has the form  $kx + \omega t$ .

(f) The linear mass density is  $\mu = (3.38 \times 10^{-3} \text{ kg})/(1.35 \text{ m}) = 2.504 \times 10^{-3} \text{ kg/m}$ , so the tension is  $F = \mu v^2 = (2.504 \times 10^{-3} \text{ kg/m})(106.3 \text{ m/s})^2 = 28.3 \text{ N}.$ 

(g) 
$$P_{\rm av} = \frac{1}{2}\sqrt{\mu F}\omega^2 A^2 = \frac{1}{2}\sqrt{(2.50 \times 10^{-3} \text{ kg/m})(28.3 \text{ N})(742 \text{ rad/s})^2(2.30 \times 10^{-3} \text{ m})^2} = 0.39 \text{ W}$$

**EVALUATE:** In part (d) we could also calculate the wave speed as  $v = f \lambda$  and we would obtain the same result.

**15.29. IDENTIFY:** The intensity obeys an inverse square law.

**SET UP:**  $I = \frac{P}{4\pi r^2}$ , where *P* is the target variable.

EXECUTE: Solving for the power gives  $P = (4\pi r^2)I = 4\pi (7.00 \times 10^{12} \text{ m})^2 (15.4 \text{ W/m}^2) = 9.48 \times 10^{27} \text{ W}.$ 

EVALUATE: The intensity of the radiation is decreased enormously due to the great distance from the star.15.30. IDENTIFY: The distance the wave shape travels in time t is vt. The wave pulse reflects at the end of the string, at point O.

**SET UP:** The reflected pulse is inverted when O is a fixed end and is not inverted when O is a free end. **EXECUTE:** (a) The wave form for the given times, respectively, is shown in Figure 15.30a.

(b) The wave form for the given times, respectively, is shown in Figure 15.30b.

**EVALUATE:** For the fixed end the result of the reflection is an inverted pulse traveling to the left and for the free end the result is an upright pulse traveling to the left.

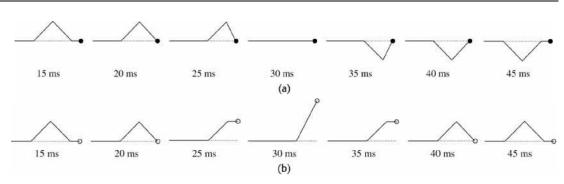


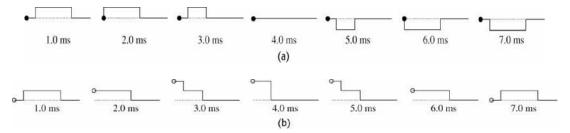
Figure 15.30

**15.31. IDENTIFY:** The distance the wave shape travels in time *t* is *vt*. The wave pulse reflects at the end of the string, at point *O*.

**SET UP:** The reflected pulse is inverted when *O* is a fixed end and is not inverted when *O* is a free end. **EXECUTE:** (a) The wave form for the given times, respectively, is shown in Figure 15.31a.

(b) The wave form for the given times, respectively, is shown in Figure 15.31b.

**EVALUATE:** For the fixed end the result of the reflection is an inverted pulse traveling to the left and for the free end the result is an upright pulse traveling to the left.



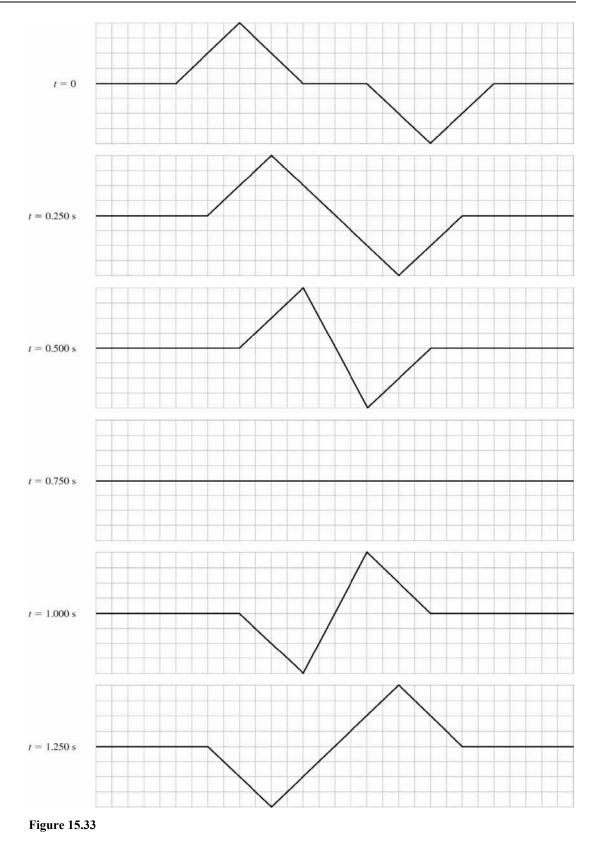
#### Figure 15.31

15.32. IDENTIFY: Apply the principle of superposition.
 SET UP: The net displacement is the algebraic sum of the displacements due to each pulse.
 EXECUTE: The shape of the string at each specified time is shown in Figure 15.32.
 EVALUATE: The pulses interfere when they overlap but resume their original shape after they have completely passed through each other.



**Figure 15.32** 

15.33. IDENTIFY: Apply the principle of superposition.
 SET UP: The net displacement is the algebraic sum of the displacements due to each pulse.
 EXECUTE: The shape of the string at each specified time is shown in Figure 15.33.
 EVALUATE: The pulses interfere when they overlap but resume their original shape after they have completely passed through each other.



© Copyright 2012 Pearson Education, Inc. All rights reserved. This material is protected under all copyright laws as they currently exist. No portion of this material may be reproduced, in any form or by any means, without permission in writing from the publisher.

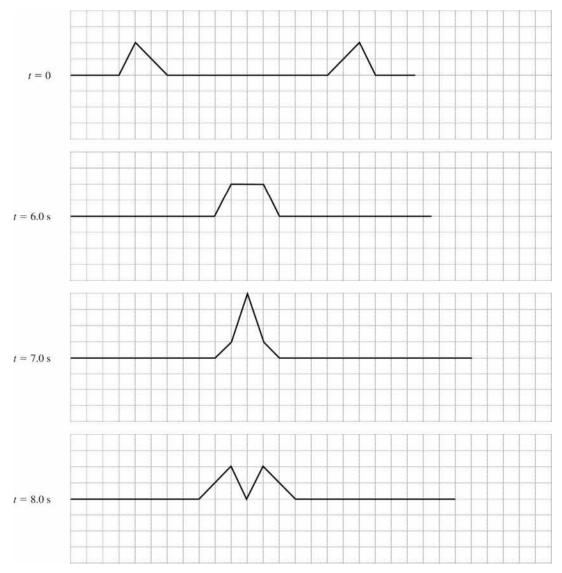
#### 15-12 Chapter 15

**15.34. IDENTIFY:** Apply the principle of superposition.

SET UP: The net displacement is the algebraic sum of the displacements due to each pulse.

**EXECUTE:** The shape of the string at each specified time is shown in Figure 15.34.

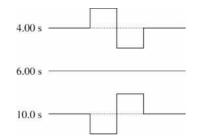
**EVALUATE:** The pulses interfere when they overlap but resume their original shape after they have completely passed through each other.



#### Figure 15.34

**15.35. IDENTIFY:** Apply the principle of superposition.

SET UP: The net displacement is the algebraic sum of the displacements due to each pulse.
EXECUTE: The shape of the string at each specified time is shown in Figure 15.35.
EVALUATE: The pulses interfere when they overlap but resume their original shape after they have completely passed through each other.



#### Figure 15.35

**15.36. IDENTIFY:** Apply Eqs. (15.28) and (15.1). At an antinode,  $y(t) = A_{SW} \sin \omega t$ . *k* and  $\omega$  for the standing wave have the same values as for the two traveling waves.

**SET UP:**  $A_{SW} = 0.850$  cm. The antinode to antinode distance is  $\lambda/2$ , so  $\lambda = 30.0$  cm.  $v_v = \partial y/\partial t$ .

**EXECUTE:** (a) The node to node distance is  $\lambda/2 = 15.0$  cm.

**(b)**  $\lambda$  is the same as for the standing wave, so  $\lambda = 30.0$  cm.  $A = \frac{1}{2}A_{SW} = 0.425$  cm.

$$v = f\lambda = \frac{\lambda}{T} = \frac{0.300 \text{ m}}{0.0750 \text{ s}} = 4.00 \text{ m/s}.$$
(c)  $v_y = \frac{\partial y}{\partial t} = A_{\text{SW}} \,\omega \sin kx \cos \omega t$ . At an antinode  $\sin kx = 1$ , so  $v_y = A_{\text{SW}} \,\omega \cos \omega t$ .  $v_{\text{max}} = A_{\text{SW}} \,\omega$ .  
 $\omega = \frac{2\pi \text{ rad}}{T} = \frac{2\pi \text{ rad}}{0.0750 \text{ s}} = 83.8 \text{ rad/s}.$   $v_{\text{max}} = (0.850 \times 10^{-2} \text{ m})(83.8 \text{ rad/s}) = 0.0712 \text{ m/s}.$   $v_{\text{min}} = 0.$ 

(d) The distance from a node to an adjacent antinode is  $\lambda/4 = 7.50$  cm.

**EVALUATE:** The maximum transverse speed for a point at an antinode of the standing wave is twice the maximum transverse speed for each traveling wave, since  $A_{SW} = 2A$ .

#### **15.37. IDENTIFY and SET UP:** Nodes occur where $\sin kx = 0$ and antinodes are where $\sin kx = \pm 1$ .

**EXECUTE:** Eq. (15.28):  $y = (A_{SW} \sin kx) \sin \omega t$ 

(a) At a node y = 0 for all t. This requires that  $\sin kx = 0$  and this occurs for  $kx = n\pi$ , n = 0, 1, 2, ...

$$x = n\pi/k = \frac{n\pi}{0.750\pi \text{ rad/m}} = (1.33 \text{ m})n, n = 0, 1, 2,...$$

(b) At an antinode  $\sin kx = \pm 1$  so y will have maximum amplitude. This occurs when  $kx = (n + \frac{1}{2})\pi$ , n = 0, 1, 2,...

$$x = \left(n + \frac{1}{2}\right)\pi/k = \left(n + \frac{1}{2}\right)\frac{\pi}{0.750\pi \text{ rad/m}} = (1.33 \text{ m})\left(n + \frac{1}{2}\right), n = 0, 1, 2, \dots$$

**EVALUATE:**  $\lambda = 2\pi/k = 2.66$  m. Adjacent nodes are separated by  $\lambda/2$ , adjacent antinodes are separated by  $\lambda/2$ , and the node to antinode distance is  $\lambda/4$ .

**15.38.** IDENTIFY: Evaluate  $\partial^2 y/\partial x^2$  and  $\partial^2 y/\partial t^2$  and see if Eq. (15.12) is satisfied for  $v = \omega/k$ .

SET UP:  $\frac{\partial}{\partial x}\sin kx = k\cos kx$ .  $\frac{\partial}{\partial x}\cos kx = -k\sin kx$ .  $\frac{\partial}{\partial t}\sin \omega t = \omega\cos \omega t$ .  $\frac{\partial}{\partial t}\cos \omega t = -\omega\sin \omega t$ EXECUTE: (a)  $\frac{\partial^2 y}{\partial x^2} = -k^2 [A_{sw}\sin \omega t]\sin kx$ ,  $\frac{\partial^2 y}{\partial t^2} = -\omega^2 [A_{sw}\sin \omega t]\sin kx$ , so for y(x, t) to be a solution of Eq. (15.12),  $-k^2 = \frac{-\omega^2}{x^2}$ , and  $v = \frac{\omega}{k}$ .

(b) A standing wave is built up by the superposition of traveling waves, to which the relationship  $v = \lambda/k$  applies.

**EVALUATE:**  $y(x, t) = (A_{SW} \sin kx) \sin \omega t$  is a solution of the wave equation because it is a sum of solutions to the wave equation.

**IDENTIFY:** Evaluate  $\partial^2 y / \partial x^2$  and  $\partial^2 y / \partial t^2$  and show that Eq. (15.12) is satisfied. 15.39.

SET UP: 
$$\frac{\partial}{\partial x}(y_1 + y_2) = \frac{\partial y_1}{\partial x} + \frac{\partial y_2}{\partial x}$$
 and  $\frac{\partial}{\partial t}(y_1 + y_2) = \frac{\partial y_1}{\partial t} + \frac{\partial y_2}{\partial t}$   
EXECUTE:  $\frac{\partial^2 y}{\partial x^2} = \frac{\partial^2 y_1}{\partial x^2} + \frac{\partial^2 y_2}{\partial x^2}$  and  $\frac{\partial^2 y}{\partial t^2} = \frac{\partial^2 y_1}{\partial t^2} + \frac{\partial^2 y_2}{\partial t^2}$ . The functions  $y_1$  and  $y_2$  are given as being solutions to the wave equation, so  
 $\frac{\partial^2 y}{\partial x^2} = \frac{\partial^2 y_1}{\partial x^2} + \frac{\partial^2 y_2}{\partial x^2} = \left(\frac{1}{v^2}\right) \frac{\partial^2 y_1}{\partial t^2} + \left(\frac{1}{v^2}\right) \frac{\partial^2 y_2}{\partial t^2} = \left(\frac{1}{v^2}\right) \left[\frac{\partial^2 y_1}{\partial t^2} + \frac{\partial^2 y_2}{\partial t^2}\right] = \left(\frac{1}{v^2}\right) \frac{\partial^2 y}{\partial t^2}$  and so  $y = y_1 + y_2$  is a solution of Eq. (15.12).  
EVALUATE: The wave equation is a linear equation, as it is linear in the derivatives, and differentiation is a linear operation.  
15.40. IDENTIFY: For a string fixed at both ends,  $\lambda_n = \frac{2L}{n}$  and  $f_n = n\left(\frac{v}{2L}\right)$ .  
SET UP: For the fundamental,  $n = 1$ . For the second overtone,  $n = 3$ . For the fourth harmonic,  $n = 4$ .

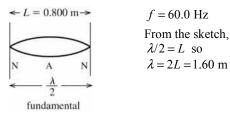
EXECUTE: **(a)**  $\lambda_1 = 2L = 3.00 \text{ m}.$   $f_1 = \frac{v}{2L} = \frac{v}{2(1.50 \text{ m})} = 16.0 \text{ Hz}.$ 

**(b)**  $\lambda_3 = \lambda_1/3 = 1.00$  m.  $f_2 = 3f_1 = 48.0$  Hz.

(c)  $\lambda_4 = \lambda_1/4 = 0.75$  m.  $f_3 = 4 f_1 = 64.0$  Hz.

**EVALUATE:** As *n* increases,  $\lambda$  decreases and *f* increases.

15.41. **IDENTIFY:** Use Eq. (15.1) for v and Eq. (15.13) for the tension F.  $v_v = \partial y/\partial t$  and  $a_v = \partial v_v/\partial t$ . (a) SET UP: The fundamental standing wave is sketched in Figure 15.41.



f = 60.0 Hz

 $\lambda/2 = L$  so  $\lambda = 2L = 1.60 \text{ m}$ 

Figure 15.41

**EXECUTE:**  $v = f \lambda = (60.0 \text{ Hz})(1.60 \text{ m}) = 96.0 \text{ m/s}$ (b) The tension is related to the wave speed by Eq. (15.13):  $v = \sqrt{F/\mu}$  so  $F = \mu v^2$ .  $\mu = m/L = 0.0400 \text{ kg}/0.800 \text{ m} = 0.0500 \text{ kg/m}$  $F = \mu v^2 = (0.0500 \text{ kg/m})(96.0 \text{ m/s})^2 = 461 \text{ N}.$ (c)  $\omega = 2\pi f = 377$  rad/s and  $y(x, t) = A_{SW} \sin kx \sin \omega t$  $v_v = \omega A_{SW} \sin kx \cos \omega t; \ a_v = -\omega^2 A_{SW} \sin kx \sin \omega t$  $(v_v)_{max} = \omega A_{SW} = (377 \text{ rad/s})(0.300 \text{ cm}) = 1.13 \text{ m/s}.$  $(a_v)_{\text{max}} = \omega^2 A_{\text{SW}} = (377 \text{ rad/s})^2 (0.300 \text{ cm}) = 426 \text{ m/s}^2.$ 

EVALUATE: The transverse velocity is different from the wave velocity. The wave velocity and tension are similar in magnitude to the values in the examples in the text. Note that the transverse acceleration is quite large.

15.42. **IDENTIFY:** The fundamental frequency depends on the wave speed, and that in turn depends on the tension.

**SET UP:** 
$$v = \sqrt{\frac{F}{\mu}}$$
 where  $\mu = m/L$ .  $f_1 = \frac{v}{2L}$ . The *n*th harmonic has frequency  $f_n = nf_1$ .

© Copyright 2012 Pearson Education, Inc. All rights reserved. This material is protected under all copyright laws as they currently exist. No portion of this material may be reproduced, in any form or by any means, without permission in writing from the publisher.

EXECUTE: **(a)** 
$$v = \sqrt{\frac{F}{m/L}} = \sqrt{\frac{FL}{m}} = \sqrt{\frac{(800 \text{ N})(0.400 \text{ m})}{3.00 \times 10^{-3} \text{ kg}}} = 327 \text{ m/s}.$$
  $f_1 = \frac{v}{2L} = \frac{327 \text{ m/s}}{2(0.400 \text{ m})} = 409 \text{ Hz}$ 

(b)  $n = \frac{10,000 \text{ Hz}}{f_1} = 24.4$ . The 24th harmonic is the highest that could be heard.

**EVALUATE:** In part (b) we use the fact that a standing wave on the wire produces a sound wave in air of the same frequency.

**15.43. IDENTIFY:** Compare y(x, t) given in the problem to Eq. (15.28). From the frequency and wavelength for the third harmonic find these values for the eighth harmonic.

(a) SET UP: The third harmonic standing wave pattern is sketched in Figure 15.43.



#### Figure 15.43

**EXECUTE:** (b) Eq. (15.28) gives the general equation for a standing wave on a string:  $y(x, t) = (A_{SW} \sin kx) \sin \omega t$  $A_{\rm SW} = 2A$ , so  $A = A_{\rm SW}/2 = (5.60 \text{ cm})/2 = 2.80 \text{ cm}$ (c) The sketch in part (a) shows that  $L = 3(\lambda/2)$ .  $k = 2\pi/\lambda$ ,  $\lambda = 2\pi/k$ Comparison of y(x, t) given in the problem to Eq. (15.28) gives k = 0.0340 rad/cm. So,  $\lambda = 2\pi/(0.0340 \text{ rad/cm}) = 184.8 \text{ cm}$  $L = 3(\lambda/2) = 277$  cm (d)  $\lambda = 185$  cm, from part (c)  $\omega = 50.0 \text{ rad/s}$  so  $f = \omega/2\pi = 7.96 \text{ Hz}$ period T = 1/f = 0.126 s  $v = f \lambda = 1470 \text{ cm/s}$ (e)  $v_v = \partial y / \partial t = \omega A_{SW} \sin kx \cos \omega t$  $v_{v, \text{max}} = \omega A_{\text{SW}} = (50.0 \text{ rad/s})(5.60 \text{ cm}) = 280 \text{ cm/s}$ (f)  $f_3 = 7.96 \text{ Hz} = 3f_1$ , so  $f_1 = 2.65 \text{ Hz}$  is the fundamental  $f_8 = 8f_1 = 21.2$  Hz;  $\omega_8 = 2\pi f_8 = 133$  rad/s  $\lambda = v/f = (1470 \text{ cm/s})/(21.2 \text{ Hz}) = 69.3 \text{ cm}$  and  $k = 2\pi/\lambda = 0.0906 \text{ rad/cm}$  $y(x,t) = (5.60 \text{ cm})\sin([0.0906 \text{ rad/cm}]x)\sin([133 \text{ rad/s}]t)$ EVALUATE: The wavelength and frequency of the standing wave equals the wavelength and frequency of the two traveling waves that combine to form the standing wave. In the 8th harmonic the frequency and wave number are larger than in the 3rd harmonic. **IDENTIFY:** Compare the y(x, t) specified in the problem to the general form of Eq. (15.28). SET UP: The comparison gives  $A_{SW} = 4.44$  mm, k = 32.5 rad/m and  $\omega = 754$  rad/s.

EXECUTE: (a) 
$$A = \frac{1}{2}A_{SW} = \frac{1}{2}(4.44 \text{ mm}) = 2.22 \text{ mm}$$

(**b**) 
$$\lambda = \frac{2\pi}{k} = \frac{2\pi}{32.5 \text{ rad/m}} = 0.193 \text{ m.}$$
  
(**c**)  $f = \frac{\omega}{2\pi} = \frac{754 \text{ rad/s}}{2\pi} = 120 \text{ Hz.}$   
(**d**)  $v = \frac{\omega}{k} = \frac{754 \text{ rad/s}}{32.5 \text{ rad/m}} = 23.2 \text{ m/s.}$ 

15.44.

(e) If the wave traveling in the +x-direction is written as  $y_1(x, t) = A\cos(kx - \omega t)$ , then the wave traveling in

the -x-direction is  $y_2(x, t) = -A\cos(kx + \omega t)$ , where A = 2.22 mm from part (a), k = 32.5 rad/m and  $\omega = 754$  rad/s.

(f) The harmonic cannot be determined because the length of the string is not specified.

**EVALUATE:** The two traveling waves that produce the standing wave are identical except for their direction of propagation.

**15.45.** (a) **IDENTIFY** and **SET UP:** Use the angular frequency and wave number for the traveling waves in Eq. (15.28) for the standing wave.

**EXECUTE:** The traveling wave is  $y(x, t) = (2.30 \text{ mm})\cos([6.98 \text{ rad/m}]x) + [742 \text{ rad/s}]t)$ 

A = 2.30 mm so  $A_{SW} = 4.60$  mm; k = 6.98 rad/m and  $\omega = 742$  rad/s

The general equation for a standing wave is  $y(x, t) = (A_{SW} \sin kx) \sin \omega t$ , so

 $y(x, t) = (4.60 \text{ mm})\sin([6.98 \text{ rad/m}]x)\sin([742 \text{ rad/s}]t)$ 

(b) **IDENTIFY** and **SET UP**: Compare the wavelength to the length of the rope in order to identify the harmonic. **EXECUTE:** L = 1.35 m (from Exercise 15.28)

 $\lambda = 2\pi/k = 0.900 \text{ m}$ 

 $L = 3(\lambda/2)$ , so this is the 3rd harmonic

(c) For this 3rd harmonic,  $f = \omega/2\pi = 118$  Hz

 $f_3 = 3f_1$  so  $f_1 = (118 \text{ Hz})/3 = 39.3 \text{ Hz}$ 

**EVALUATE:** The wavelength and frequency of the standing wave equals the wavelength and frequency of the two traveling waves that combine to form the standing wave. The *n*th harmonic has *n* node-to-node segments and the node-to-node distance is  $\lambda/2$ , so the relation between *L* and  $\lambda$  for the *n*th harmonic is  $L = n(\lambda/2)$ .

**15.46.** IDENTIFY:  $v = \sqrt{F/\mu}$ .  $v = f\lambda$ . The standing waves have wavelengths  $\lambda_n = \frac{2L}{n}$  and frequencies  $f_n = nf_1$ .

The standing wave on the string and the sound wave it produces have the same frequency. **SET UP:** For the fundamental n = 1 and for the second overtone n = 3. The string has

 $\mu = m/L = (8.75 \times 10^{-3} \text{ kg})/(0.750 \text{ m}) = 1.17 \times 10^{-2} \text{ kg/m}.$ 

EXECUTE: (a)  $\lambda = 2L/3 = 2(0.750 \text{ m})/3 = 0.500 \text{ m}$ . The sound wave has frequency

 $f = \frac{v}{\lambda} = \frac{344 \text{ m/s}}{0.765 \text{ m}} = 449.7 \text{ Hz. For waves on the string,}$   $v = f \lambda = (449.7 \text{ Hz})(0.500 \text{ m}) = 224.8 \text{ m/s. The tension in the string is}$   $F = \mu v^2 = (1.17 \times 10^{-2} \text{ kg/m})(224.8 \text{ m/s})^2 = 591 \text{ N.}$ (b)  $f_1 = f_3/3 = (449.7 \text{ Hz})/3 = 150 \text{ Hz.}$ 

**EVALUATE:** The waves on the string have a much longer wavelength than the sound waves in the air because the speed of the waves on the string is much greater than the speed of sound in air.

**15.47. IDENTIFY** and **SET UP:** Use the information given about the  $A_4$  note to find the wave speed that depends on the linear mass density of the string and the tension. The wave speed isn't affected by the placement of the fingers on the bridge. Then find the wavelength for the  $D_5$  note and relate this to the length of the vibrating portion of the string.

**EXECUTE:** (a) f = 440 Hz when a length L = 0.600 m vibrates; use this information to calculate the speed v of waves on the string. For the fundamental  $\lambda/2 = L$  so  $\lambda = 2L = 2(0.600 \text{ m}) = 1.20 \text{ m}$ . Then  $v = f\lambda = (440 \text{ Hz})(1.20 \text{ m}) = 528 \text{ m/s}$ . Now find the length L = x of the string that makes f = 587 Hz.

$$\lambda = \frac{v}{f} = \frac{528 \text{ m/s}}{587 \text{ Hz}} = 0.900 \text{ m}$$

 $L = \lambda/2 = 0.450$  m, so x = 0.450 m = 45.0 cm.

(b) No retuning means same wave speed as in part (a). Find the length of vibrating string needed to produce f = 392 Hz.

$$\lambda = \frac{v}{f} = \frac{528 \text{ m/s}}{392 \text{ Hz}} = 1.35 \text{ m}$$

 $L = \lambda/2 = 0.675$  m; string is shorter than this. No, not possible.

EVALUATE: Shortening the length of this vibrating string increases the frequency of the fundamental. **IDENTIFY:**  $y(x,t) = (A_{SW} \sin kx) \sin \omega t$ .  $v_v = \partial y/\partial t$ .  $a_v = \partial^2 y/\partial t^2$ .

15.48.

**SET UP:**  $v_{\text{max}} = (A_{\text{SW}} \sin kx)\omega$ .  $a_{\text{max}} = (A_{\text{SW}} \sin kx)\omega^2$ . EXECUTE: (a) (i)  $x = \frac{\lambda}{2}$  is a node, and there is no motion. (ii)  $x = \frac{\lambda}{4}$  is an antinode, and

$$v_{\text{max}} = A(2\pi f) = 2\pi fA$$
,  $a_{\text{max}} = (2\pi f)^2 v_{\text{max}} = 4\pi^2 f^2 A$ . (iii)  $\cos\frac{\pi}{4} = \frac{1}{\sqrt{2}}$  and this factor multiplies the

results of (ii), so  $v_{\text{max}} = \sqrt{2}\pi fA$ ,  $a_{\text{max}} = 2\sqrt{2}\pi^2 f^2 A$ .

(**b**) The amplitude is  $2A\sin kx$ , or (i) 0, (ii) 2A, (iii)  $2A/\sqrt{2}$ .

(c) The time between the extremes of the motion is the same for any point on the string (although the period of the zero motion at a node might be considered indeterminate) and is 1/2 f.

EVALUATE: Any point in a standing wave moves in SHM. All points move with the same frequency but have different amplitude.

**IDENTIFY:** For the fundamental,  $f_1 = \frac{v}{2L}$ .  $v = \sqrt{F/\mu}$ . A standing wave on a string with frequency f 15.49.

produces a sound wave that also has frequency f.

**SET UP:**  $f_1 = 245$  Hz. L = 0.635 m.

EXECUTE: (a)  $v = 2 f_1 L = 2(245 \text{ Hz})(0.635 \text{ m}) = 311 \text{ m/s}.$ 

(b) The frequency of the fundamental mode is proportional to the speed and hence to the square root of the tension:  $(245 \text{ Hz})\sqrt{1.01} = 246 \text{ Hz}.$ 

(c) The frequency will be the same, 245 Hz. The wavelength will be

 $\lambda_{\text{air}} = v_{\text{air}}/f = (344 \text{ m/s})/(245 \text{ Hz}) = 1.40 \text{ m}$ , which is larger than the wavelength of standing wave on the string by a factor of the ratio of the speeds.

EVALUATE: Increasing the tension increases the wave speed and this in turn increases the frequencies of the standing waves. The wavelength of each normal mode depends only on the length of the string and doesn't change when the tension changes.

**IDENTIFY:** The ends of the stick are free, so they must be displacement antinodes. The first harmonic has 15.50. one node, at the center of the stick, and each successive harmonic adds one node. **SET UP:** The node to node and antinode to antinode distance is  $\lambda/2$ .

**EXECUTE:** The standing wave patterns for the first three harmonics are shown in Figure 15.50.

1st harmonic: 
$$L = \frac{1}{2}\lambda_1 \rightarrow \lambda_1 = 2L = 4.0 \text{ m}.$$
 2nd harmonic:  $L = 1\lambda_2 \rightarrow \lambda_2 = L = 2.0 \text{ m}.$ 

3rd harmonic:  $L = \frac{3}{2}\lambda_3 \rightarrow \lambda_3 = \frac{2L}{3} = 1.33$  m.

**EVALUATE:** The higher the harmonic the shorter the wavelength.

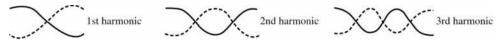
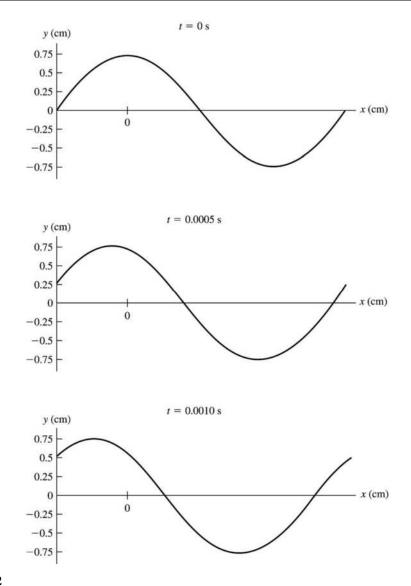


Figure 15.50

15.51. **IDENTIFY** and **SET UP**: Calculate v,  $\omega$ , and k from Eqs. (15.1), (15.5) and (15.6). Then apply Eq. (15.7) to obtain y(x, t).  $A = 2.50 \times 10^{-3}$  m,  $\lambda = 1.80$  m, v = 36.0 m/s EXECUTE: (a)  $v = f\lambda$  so  $f = v/\lambda = (36.0 \text{ m/s})/1.80 \text{ m} = 20.0 \text{ Hz}$  $\omega = 2\pi f = 2\pi (20.0 \text{ Hz}) = 126 \text{ rad/s}$  $k = 2\pi/\lambda = 2\pi \text{ rad}/1.80 \text{ m} = 3.49 \text{ rad/m}$ (b) For a wave traveling to the right,  $y(x,t) = A\cos(kx - \omega t)$ . This equation gives that the x = 0 end of the string has maximum upward displacement at t = 0. Put in the numbers:  $y(x, t) = (2.50 \times 10^{-3} \text{ m})\cos((3.49 \text{ rad/m})x - (126 \text{ rad/s})t)$ . (c) The left-hand end is located at x = 0. Put this value into the equation of part (b):  $v(0,t) = +(2.50 \times 10^{-3} \text{ m})\cos((126 \text{ rad/s})t).$ (d) Put x = 1.35 m into the equation of part (b):  $y(1.35 \text{ m}, t) = (2.50 \times 10^{-3} \text{ m})\cos((3.49 \text{ rad/m})(1.35 \text{ m}) - (126 \text{ rad/s})t).$  $v(1.35 \text{ m}, t) = (2.50 \times 10^{-3} \text{ m})\cos(4.71 \text{ rad} - (126 \text{ rad/s})t)$ 4.71 rad =  $3\pi/2$  and  $\cos(\theta) = \cos(-\theta)$ , so  $y(1.35 \text{ m}, t) = (2.50 \times 10^{-3} \text{ m})\cos((126 \text{ rad/s})t - 3\pi/2 \text{ rad})$ (e)  $y = A\cos(kx - \omega t)$  (part (b)) The transverse velocity is given by  $v_y = \frac{\partial y}{\partial t} = A \frac{\partial}{\partial t} \cos(kx - \omega t) = +A\omega \sin(kx - \omega t).$ The maximum  $v_v$  is  $A\omega = (2.50 \times 10^{-3} \text{ m})(126 \text{ rad/s}) = 0.315 \text{ m/s}.$ (f)  $v(x, t) = (2.50 \times 10^{-3} \text{ m})\cos((3.49 \text{ rad/m})x - (126 \text{ rad/s})t)$ t = 0.0625 s and x = 1.35 m gives  $y = (2.50 \times 10^{-3} \text{ m})\cos((3.49 \text{ rad/m})(1.35 \text{ m}) - (126 \text{ rad/s})(0.0625 \text{ s})) = -2.50 \times 10^{-3} \text{ m}.$  $v_v = +A\omega\sin(kx - \omega t) = +(0.315 \text{ m/s})\sin((3.49 \text{ rad/m})x - (126 \text{ rad/s})t)$ t = 0.0625 s and x = 1.35 m gives  $v_y = (0.315 \text{ m/s})\sin((3.49 \text{ rad/m})(1.35 \text{ m}) - (126 \text{ rad/s})(0.0625 \text{ s})) = 0.0$ **EVALUATE:** The results of part (f) illustrate that  $v_y = 0$  when  $y = \pm A$ , as we saw from SHM in Chapter 14. 15.52. **IDENTIFY:** Compare y(x, t) given in the problem to the general form given in Eq. (15.8). SET UP: The comparison gives A = 0.750 cm,  $k = 0.400\pi$  rad/cm and  $\omega = 250\pi$  rad/s. EXECUTE: (a)  $A = 0.750 \text{ cm}, \lambda = \frac{2}{0.400 \text{ rad/cm}} = 5.00 \text{ cm}, f = 125 \text{ Hz}, T = \frac{1}{f} = 0.00800 \text{ s}$  and  $v = \lambda f = 6.25$  m/s. (b) The sketches of the shape of the rope at each time are given in Figure 15.52. (c) To stay with a wavefront as t increases, x decreases and so the wave is moving in the -x-direction. (d) From Eq. (15.13), the tension is  $F = \mu v^2 = (0.50 \text{ kg/m})(6.25 \text{ m/s})^2 = 19.5 \text{ N}.$ 

(e)  $P_{\text{av}} = \frac{1}{2} \sqrt{\mu F} \omega^2 A^2 = 54.2 \text{ W}.$ 

**EVALUATE:** The argument of the cosine is  $(kx + \omega t)$  for a wave traveling in the -x-direction, and that is the case here.



#### Figure 15.52

**15.53. IDENTIFY:** The speed in each segment is  $v = \sqrt{F/\mu}$ . The time to travel through a segment is t = L/v. **SET UP:** The travel times for each segment are  $t_1 = L\sqrt{\frac{\mu_1}{F}}$ ,  $t_2 = L\sqrt{\frac{4\mu_1}{F}}$ , and  $t_3 = L\sqrt{\frac{\mu_1}{4F}}$ . **EXECUTE:** (a) Adding the travel times gives  $t_{\text{total}} = L\sqrt{\frac{\mu_1}{F}} + 2L\sqrt{\frac{\mu_1}{F}} + \frac{1}{2}L\sqrt{\frac{\mu_1}{F}} = \frac{7}{2}L\sqrt{\frac{\mu_1}{F}}$ . (b) No. The speed in a segment depends only on *F* and  $\mu$  for that segment. **EVALUATE:** The wave speed is greater and its travel time smaller when the mass per unit length of the segment decreases.

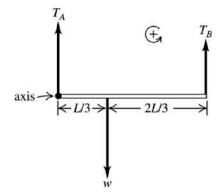
# **15.54. IDENTIFY:** Apply $\Sigma \tau_z = 0$ to find the tension in each wire. Use $v = \sqrt{F/\mu}$ to calculate the wave speed for each wire and then t = L/v is the time for each pulse to reach the ceiling, where L = 1.25 m. **SET UP:** The wires have $\mu = \frac{m}{L} = \frac{0.360 \text{ N}}{(9.80 \text{ m/s}^2)(1.25 \text{ m})} = 0.02939 \text{ kg/m}$ . The free-body diagram for the beam is given in Figure 15.54. Take the axis to be at the end of the beam where wire *A* is attached.

© Copyright 2012 Pearson Education, Inc. All rights reserved. This material is protected under all copyright laws as they currently exist. No portion of this material may be reproduced, in any form or by any means, without permission in writing from the publisher.

$$v_A = \sqrt{\frac{t_A}{\mu}} = \sqrt{\frac{1107 \text{ N}}{0.02939 \text{ kg/m}}} = 199 \text{ m/s.} \quad t_A = \frac{1.25 \text{ m}}{199 \text{ m/s}} = 0.00627 \text{ s} = 6.27 \text{ ms.}$$
$$v_B = \sqrt{\frac{583 \text{ N}}{0.02939 \text{ kg/m}}} = 141 \text{ m/s.} \quad t_B = \frac{1.25 \text{ m}}{141 \text{ m/s}} = 0.00888 \text{ s} = 8.88 \text{ ms.}$$

 $\Delta t = t_B - t_A = 8.88 \text{ ms} - 6.27 \text{ ms} = 2.6 \text{ ms}.$ 

**EVALUATE:** The wave pulse travels faster in wire *A*, since that wire has the greater tension, so the pulse in wire *A* arrives first.



#### Figure 15.54

**15.55. IDENTIFY** and **SET UP:** The transverse speed of a point of the rope is  $v_y = \partial y/\partial t$  where y(x, t) is given by Eq. (15.7).

EXECUTE: (a)  $y(x,t) = A\cos(kx - \omega t)$   $v_y = \partial y/\partial t = +A\omega\sin(kx - \omega t)$   $v_{y, \max} = A\omega = 2\pi fA$   $f = \frac{v}{\lambda}$  and  $v = \sqrt{\frac{F}{(M/L)}}$ , so  $f = \left(\frac{1}{\lambda}\right)\sqrt{\frac{FL}{M}}$  $v_{y, \max} = \left(\frac{2\pi A}{\lambda}\right)\sqrt{\frac{FL}{M}}$ 

(b) To double  $v_{v, \text{max}}$  increase F by a factor of 4.

**EVALUATE:** Increasing the tension increases the wave speed v which in turn increases the oscillation frequency. With the amplitude held fixed, increasing the number of oscillations per second increases the transverse velocity.

**15.56. IDENTIFY:** The maximum vertical acceleration must be at least *g*.

**SET UP:**  $a_{\text{max}} = \omega^2 A$ 

**EXECUTE:**  $g = \omega^2 A_{\min}$  and thus  $A_{\min} = g/\omega^2$ . Using  $\omega = 2\pi f = 2\pi v/\lambda$  and  $v = \sqrt{F/\mu}$ , this becomes

$$A_{\min} = \frac{g\lambda^2\mu}{4\pi^2 F}.$$

**EVALUATE:** When the amplitude of the motion increases, the maximum acceleration of a point on the rope increases.

**15.57. IDENTIFY** and **SET UP:** Use Eq. (15.1) and  $\omega = 2\pi f$  to replace v by  $\omega$  in Eq. (15.13). Compare this

equation to  $\omega = \sqrt{k'/m}$  from Chapter 14 to deduce k'.

**EXECUTE:** (a)  $\omega = 2\pi f$ ,  $f = v/\lambda$ , and  $v = \sqrt{F/\mu}$ . These equations combine to give  $\omega = 2\pi f = 2\pi (v/\lambda) = (2\pi/\lambda) \sqrt{F/\mu}$ .

But also  $\omega = \sqrt{k'/m}$ . Equating these expressions for  $\omega$  gives  $k' = m(2\pi/\lambda)^2 (F/\mu)$ . But  $m = \mu \Delta x$  so  $k' = \Delta x (2\pi/\lambda)^2 F$ 

(b) EVALUATE: The "force constant" k' is independent of the amplitude A and mass per unit length  $\mu$ , just as is the case for a simple harmonic oscillator. The force constant is proportional to the tension in the string F and inversely proportional to the wavelength  $\lambda$ . The tension supplies the restoring force and the  $1/\lambda^2$  factor represents the dependence of the restoring force on the curvature of the string.

### **15.58. IDENTIFY:** The frequencies at which a string vibrates depend on its tension, mass density and length.

# SET UP: $f_1 = \frac{v}{4L}$ , where $v = \sqrt{\frac{T}{\mu}} = \sqrt{\frac{TL}{m}}$ . *T* is the tension in the string, *L* is its length and *m* is its mass.

EXECUTE: **(a)** 
$$f_1 = \frac{v}{2L} = \frac{1}{2L} \sqrt{\frac{TL}{m}} = \frac{1}{2} \sqrt{\frac{T}{Lm}}$$
. Solving for *T* gives  
 $T = (2f_1)^2 Lm = 4(262 \text{ Hz})^2 (0.350 \text{ m})(8.00 \times 10^{-3} \text{ kg}) = 769 \text{ N}.$   
**(b)**  $m = \frac{T}{L(2f_1)^2} = \frac{769 \text{ N}}{(0.350 \text{ m})(4)(466 \text{ Hz})^2} = 2.53 \text{ g}.$   
**(c)** For  $S_1$ ,  $\mu = \frac{8.00 \times 10^{-3} \text{kg}}{0.350 \text{ m}} = 0.0229 \text{ kg/m}.$   $T = 769 \text{ N}$  and  $v = \sqrt{T/\mu} = 183 \text{ m/s}.$   $f_1 = \frac{v}{2L}$  gives  
 $L = \frac{v}{2f_1} = \frac{183 \text{ m/s}}{2(277 \text{ Hz})} = 33.0 \text{ cm}.$   $x = 35.0 \text{ cm} - 33.0 \text{ cm} = 2.00 \text{ cm}.$   
**(d)** For  $S_2$ ,  $\mu = \frac{2.53 \times 10^{-3} \text{ kg}}{0.350 \text{ m}} = 7.23 \times 10^{-3} \text{ kg/m}.$   $T = 769 \text{ N}$  and  $v = \sqrt{T/\mu} = 326 \text{ m/s}.$   $L = 0.330 \text{ m}$   
and  $f_1 = \frac{v}{2L} = \frac{326 \text{ m/s}}{2(0.330 \text{ m})} = 494 \text{ Hz}.$ 

**EVALUATE:** If the tension is the same in the strings, the mass densities must be different to produce sounds of different pitch.

**15.59. IDENTIFY:** The frequency of the fundamental (the target variable) depends on the tension in the wire. The bar is in rotational equilibrium so the torques on it must balance.

**SET UP:**  $v = \sqrt{\frac{F}{\mu}}$  and  $f = \frac{v}{\lambda}$ .  $\Sigma \tau_z = 0$ .

**EXECUTE:**  $\lambda = 2L = 0.660$  m. The tension *F* in the wire is found by applying the rotational equilibrium methods of Chapter 11. Let *l* be the length of the bar. Then  $\Sigma \tau_z = 0$  with the axis at the hinge gives

$$Fl\cos 30^{\circ} = \frac{1}{2} lmg\sin 30^{\circ}. \quad F = \frac{mg\tan 30^{\circ}}{2} = \frac{(45.0 \text{ kg})(9.80 \text{ m/s}^2)\tan 30^{\circ}}{2} = 127.3 \text{ N}$$
$$v = \sqrt{\frac{F}{\mu}} = \sqrt{\frac{127.3 \text{ N}}{(0.0920 \text{ kg}/0.330 \text{ m})}} = 21.37 \text{ m/s}. \quad f = \frac{v}{\lambda} = \frac{21.37 \text{ m/s}}{0.660 \text{ m}} = 32.4 \text{ Hz}$$

**EVALUATE:** This is an audible frequency for humans.

**15.60. IDENTIFY:** The mass of the planet (the target variable) determines *g* at its surface, which in turn determines the weight of the lead object hanging from the string. The weight is the tension in the string, which determines the speed of a wave pulse on that string.

SET UP: At the surface of the planet  $g = G \frac{m_p}{R_p^2}$ . The pulse speed is  $v = \sqrt{\frac{F}{\mu}}$ . EXECUTE: On earth,  $v = \frac{4.00 \text{ m}}{0.0390 \text{ s}} = 1.0256 \times 10^2 \text{ m/s}$ .  $\mu = \frac{0.0280 \text{ kg}}{4.00 \text{ m}} = 7.00 \times 10^{-3} \text{ kg/m}^3$ . F = Mg, so

$$v = \sqrt{\frac{Mg}{\mu}}$$
 and the mass of the lead weight is

$$M = \left(\frac{\mu}{g}\right)v^2 = \left(\frac{7.00 \times 10^{-3} \text{ kg/m}}{9.8 \text{ m/s}^2}\right)(1.0256 \times 10^2 \text{ m/s})^2 = 7.513 \text{ kg. On the planet,}$$
  

$$v = \frac{4.00 \text{ m}}{0.0600 \text{ s}} = 66.67 \text{ m/s. Therefore } g = \left(\frac{\mu}{M}\right)v^2 = \left(\frac{7.00 \times 10^{-3} \text{ kg/m}}{7.513 \text{ kg}}\right)(66.67 \text{ m/s})^2 = 4.141 \text{ m/s}^2.$$
  

$$g = G\frac{m_p}{R_p^2} \text{ and } m_p = \frac{gR_p^2}{G} = \frac{(4.141 \text{ m/s}^2)(7.20 \times 10^7 \text{ m})^2}{6.6742 \times 10^{-11} \text{ N} \cdot \text{m}^2/\text{kg}^2} = 3.22 \times 10^{26} \text{ kg.}$$

**EVALUATE:** This mass is about 50 times that of Earth, but its radius is about 10 times that of Earth, so the result is reasonable.

**15.61. IDENTIFY:** The wavelengths of standing waves depend on the length of the string (the target variable), which in turn determine the frequencies of the waves.

**SET UP:**  $f_n = nf_1$  where  $f_1 = \frac{v}{2L}$ .

**EXECUTE:**  $f_n = nf_1$  and  $f_{n+1} = (n+1)f_1$ . We know the wavelengths of two adjacent modes, so

$$f_1 = f_{n+1} - f_n = 630 \text{ Hz} - 525 \text{ Hz} = 105 \text{ Hz}.$$
 Solving  $f_1 = \frac{v}{2L}$  for L gives  $L = \frac{v_1}{2f} = \frac{384 \text{ m/s}}{2(105 \text{ Hz})} = 1.83 \text{ m}.$ 

**EVALUATE:** The observed frequencies are both audible which is reasonable for a string that is about a half meter long.

**15.62. IDENTIFY:** Apply  $\Sigma \tau_z = 0$  to one post and calculate the tension in the wire.  $v = \sqrt{F/\mu}$  for waves on the wire.  $v = f \lambda$ . The standing wave on the wire and the sound it produces have the same frequency. For

standing waves on the wire,  $\lambda_n = \frac{2L}{n}$ .

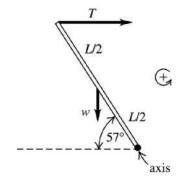
SET UP: For the 5th overtone, n = 6. The wire has  $\mu = m/L = (0.732 \text{ kg})/(5.00 \text{ m}) = 0.146 \text{ kg/m}$ . The free-body diagram for one of the posts is given in Figure 15.62. Forces at the pivot aren't shown. We take the rotation axis to be at the pivot, so forces at the pivot produce no torque.

EXECUTE:  $\Sigma \tau_z = 0$  gives  $w \left( \frac{L}{2} \cos 57.0^\circ \right) - T(L \sin 57.0^\circ) = 0$ .  $T = \frac{w}{2 \tan 57.0^\circ} = \frac{235 \text{ N}}{2 \tan 57.0^\circ} = 76.3 \text{ N}$ . For waves on the wire,  $v = \sqrt{\frac{F}{\mu}} = \sqrt{\frac{76.3 \text{ N}}{0.146 \text{ kg/m}}} = 22.9 \text{ m/s}$ . For the 5th overtone standing wave on the wire,

 $\lambda = \frac{2L}{6} = \frac{2(5.00 \text{ m})}{6} = 1.67 \text{ m}.$   $f = \frac{v}{\lambda} = \frac{22.9 \text{ m/s}}{1.67 \text{ m}} = 13.7 \text{ Hz}.$  The sound waves have frequency 13.7 Hz and  $\frac{344 \text{ m/s}}{1.67 \text{ m}} = 13.7 \text{ Hz}.$ 

wavelength  $\lambda = \frac{344 \text{ m/s}}{13.7 \text{ Hz}} = 25.0 \text{ m}.$ 

**EVALUATE:** The frequency of the sound wave is just below the lower limit of audible frequencies. The wavelength of the standing wave on the wire is much less than the wavelength of the sound waves, because the speed of the waves on the wire is much less than the speed of sound in air.



#### Figure 15.62

© Copyright 2012 Pearson Education, Inc. All rights reserved. This material is protected under all copyright laws as they currently exist. No portion of this material may be reproduced, in any form or by any means, without permission in writing from the publisher.

**15.63. IDENTIFY:** The tension in the wires along with their lengths determine the fundamental frequency in each one (the target variables). These frequencies are different because the wires have different linear mass densities. The bar is in equilibrium, so the forces and torques on it balance.

SET UP: 
$$T_a + T_c = w$$
,  $\Sigma \tau_z = 0$ ,  $v = \sqrt{\frac{F}{\mu}}$ ,  $f_1 = v/2L$  and  $\mu = \frac{m}{L}$ , where  $m = \rho V = \rho \pi r^2 L$ . The densities of

copper and aluminum are given in a table in the text.

**EXECUTE:** Using the subscript "a" for aluminum and "c" for copper, we have  $T_a + T_c = w = 536$  N.  $\Sigma \tau_z = 0$ , with the axis at left-hand end of bar, gives  $T_c(1.40 \text{ m}) = w(0.90 \text{ m})$ , so  $T_c = 344.6$  N.

$$T_{\rm a} = 536 \text{ N} - 344.6 \text{ N} = 191.4 \text{ N}.$$
  $f_1 = \frac{v}{2L}.$   $\mu = \frac{m}{L} = \frac{\rho \pi r^2 L}{L} = \rho \pi r^2.$ 

<u>For the copper wire</u>: F = 344.6 N and  $\mu = (8.90 \times 10^3 \text{ kg/m}^3)\pi (0.280 \times 10^{-3} \text{ m})^2 = 2.19 \times 10^{-3} \text{ kg/m}$ , so

$$v = \sqrt{\frac{F}{\mu}} = \sqrt{\frac{344.6 \text{ N}}{2.19 \times 10^{-3} \text{ kg/m}}} = 396.7 \text{ m/s}.$$
  $f_1 = \frac{v}{2L} = \frac{396.7 \text{ m/s}}{2(0.600 \text{ m})} = 330 \text{ Hz}$ 

For the aluminum wire: F = 191.4 N and  $\mu = (2.70 \times 10^3 \text{ kg/m}^3)\pi (0.280 \times 10^{-3} \text{ m})^2 = 6.65 \times 10^{-4} \text{ kg/m}$ ,

so 
$$v = \sqrt{\frac{F}{\mu}} = \sqrt{\frac{919.4 \text{ N}}{6.65 \times 10^{-4} \text{ kg/m}}} = 536.5 \text{ m/s}$$
, which gives  $f_1 = \frac{536.5 \text{ m/s}}{2(0.600 \text{ m})} = 447 \text{ Hz}.$ 

**EVALUATE:** The wires have different fundamental frequencies because they have different tensions and different linear mass densities.

**15.64. IDENTIFY:** The time it takes the wave to travel a given distance is determined by the wave speed v. A point on the string travels a distance 4A in time T.

**SET UP:**  $v = f\lambda$ . T = 1/f.

EXECUTE: (a) The wave travels a horizontal distance d in a time

$$t = \frac{d}{v} = \frac{d}{\lambda f} = \frac{8.00 \text{ m}}{(0.600 \text{ m})(70.0 \text{ Hz})} = 0.190 \text{ s.}$$

(b) A point on the string will travel a vertical distance of 4A each cycle. Although the transverse velocity  $v_y(x, t)$  is not constant, a distance of h = 8.00 m corresponds to a whole number of cycles,

$$n = h/(4A) = (8.00 \text{ m})/[4(5.00 \times 10^{-3} \text{ m})] = 400$$
, so the amount of time

is 
$$t = nT = n/f = (400)/(70.0 \text{ Hz}) = 5.71 \text{ s}$$

**EVALUATE:** (c) The time in part (a) is independent of amplitude but the time in part (b) depends on the amplitude of the wave. For (b), the time is halved if the amplitude is doubled.

**15.65. IDENTIFY:** Follow the procedure specified in part (b).

**SET UP:** If 
$$u = x - vt$$
, then  $\frac{\partial u}{\partial t} = -v$  and  $\frac{\partial u}{\partial x} = 1$ .

**EXECUTE:** (a) As time goes on, someone moving with the wave would need to move in such a way that the wave appears to have the same shape. If this motion can be described by x = vt + b, with b a constant, then y(x, t) = f(b), and the waveform is the same to such an observer.

**(b)**  $\frac{\partial^2 y}{\partial x^2} = \frac{d^2 f}{du^2}$  and  $\frac{\partial^2 y}{\partial t^2} = v^2 \frac{d^2 f}{du^2}$ , so y(x, t) = f(x - vt) is a solution to the wave equation with wave speed v.

pecu v.

(c) This is of the form y(x, t) = f(u), with u = x - vt and  $f(u) = De^{-B^2(x - Ct/B)^2}$ . The result of part (b) may be used to determine the speed v = C/B.

**EVALUATE:** The wave in part (c) moves in the +x-direction. The speed of the wave is independent of the constant D.

**15.66. IDENTIFY:** The wavelengths of the standing waves on the wire are given by  $\lambda_n = \frac{2L}{n}$ . When the ball is changed the wavelength changes because the length of the wire changes;  $\Delta l = \frac{Fl_0}{4N}$ .

changed the wavelength changes because the length of the wire changes;  $\Delta t = \frac{1}{AY}$ .

SET UP: For the third harmonic, n = 3. For copper,  $Y = 11 \times 10^{10}$  Pa. The wire has cross-sectional area  $A = \pi r^2 = \pi (0.512 \times 10^{-3} \text{ m})^2 = 8.24 \times 10^{-7} \text{ m}^2$ .

EXECUTE: (a)  $\lambda_3 = \frac{2(1.20 \text{ m})}{3} = 0.800 \text{ m}$ 

(**b**) The increase in length when the 100.0 N ball is replaced by the 500.0 N ball is given by  $\Delta l = \frac{(\Delta F)l_0}{AY}$ ,

where  $\Delta F = 400.0$  N is the increase in the force applied to the end of the wire.

 $\Delta l = \frac{(400.0 \text{ N})(1.20 \text{ m})}{(8.24 \times 10^{-7} \text{ m}^2)(11 \times 10^{10} \text{ Pa})} = 5.30 \times 10^{-3} \text{ m}.$  The change in wavelength is  $\Delta \lambda = \frac{2}{3} \Delta l = 3.5 \text{ mm}.$ 

**EVALUATE:** The change in tension changes the wave speed and that in turn changes the frequency of the standing wave, but the problem asks only about the wavelength.

**15.67. IDENTIFY** and **SET UP:** Use Eq. (15.13) to replace  $\mu$ , and then Eq. (15.6) to replace v.

EXECUTE: **(a)** Eq. (15.25): 
$$P_{av} = \frac{1}{2}\sqrt{\mu F}\omega^2 A^2$$
  
 $v = \sqrt{F/\mu}$  says  $\sqrt{\mu} = \sqrt{F}/v$  so  $P_{av} = \frac{1}{2}(\sqrt{F}/v)\sqrt{F}\omega^2 A^2 = \frac{1}{2}F\omega^2 A^2/v$ 

$$\omega = 2\pi f$$
 so  $\omega/v = 2\pi f/v = 2\pi/\lambda = k$  and  $P_{av} = \frac{1}{2}Fk\omega A^2$ , as was to be shown.

(b) IDENTIFY: For the  $\omega$  dependence, use Eq. (15.25) since it involves just  $\omega$ , not k:  $P_{av} = \frac{1}{2}\sqrt{\mu F}\omega^2 A^2$ . SET UP:  $P_{av}$ ,  $\mu$ , A all constant so  $\sqrt{F}\omega^2$  is constant, and  $\sqrt{F_1}\omega_1^2 = \sqrt{F_2}\omega_2^2$ . EXECUTE:  $\omega_2 = \omega_1(F_1/F_2)^{1/4} = \omega_1(F_1/4F_1)^{1/4} = \omega_1(4)^{-1/4} = \omega_1/\sqrt{2}$ 

 $\omega$  must be changed by a factor of  $1/\sqrt{2}$  (decreased)

**IDENTIFY:** For the k dependence, use the equation derived in part (a),  $P_{av} = \frac{1}{2}Fk\omega A^2$ .

SET UP: If  $P_{av}$  and A are constant then  $Fk\omega$  must be constant, and  $F_1k_1\omega_1 = F_2k_2\omega_2$ .

EXECUTE: 
$$k_2 = k_1 \left(\frac{F_1}{F_2}\right) \left(\frac{\omega_1}{\omega_2}\right) = k_1 \left(\frac{F_1}{4F_1}\right) \left(\frac{\omega_1}{\omega_1/\sqrt{2}}\right) = k_1 \frac{\sqrt{2}}{4} = k_1 \sqrt{\frac{2}{16}} = k_1/\sqrt{8}$$

k must be changed by a factor of  $1/\sqrt{8}$  (decreased).

**EVALUATE:** Power is the transverse force times the transverse velocity. To keep  $P_{av}$  constant the

transverse velocity must be decreased when F is increased, and this is done by decreasing  $\omega$ .

**15.68. IDENTIFY:** The phase angle determines the value of y for x = 0, t = 0 but does not affect the shape of the y(x, t) versus x or t graph.

**SET UP:**  $\frac{\partial \cos(kx - \omega t + \phi)}{\partial t} = -\omega \sin(kx - \omega t + \phi).$ 

**EXECUTE:** (a) The graphs for each  $\phi$  are sketched in Figure 15.68.

**(b)** 
$$\frac{\partial y}{\partial t} = -\omega A \sin(kx - \omega t + \phi)$$

(c) No.  $\phi = \pi/4$  or  $\phi = 3\pi/4$  would both give  $A/\sqrt{2}$ . If the particle is known to be moving downward, the result of part (b) shows that  $\cos \phi < 0$ , and so  $\phi = 3\pi/4$ .

(d) To identify  $\phi$  uniquely, the quadrant in which  $\phi$  lies must be known. In physical terms, the signs of both the position and velocity, and the magnitude of either, are necessary to determine  $\phi$  (within additive multiples of  $2\pi$ ). **EVALUATE:** The phase  $\phi = 0$  corresponds to y = A at x = 0, t = 0.

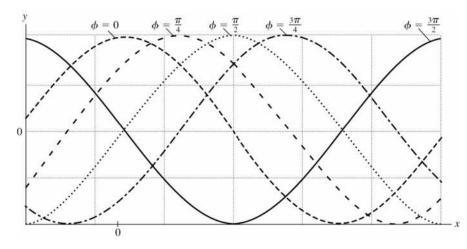


Figure 15.68

**15.69. IDENTIFY** and **SET UP:** The average power is given by Eq. (15.25). Rewrite this expression in terms of v and  $\lambda$  in place of F and  $\omega$ .

EXECUTE: **(a)** 
$$P_{av} = \frac{1}{2}\sqrt{\mu F}\omega^2 A^2$$
  
 $v = \sqrt{F/\mu}$  so  $\sqrt{F} = v\sqrt{\mu}$   
 $\omega = 2\pi f = 2\pi (v/\lambda)$ 

Using these two expressions to replace  $\sqrt{F}$  and  $\omega$  gives  $P_{av} = 2\mu\pi^2 v^3 A^2/\lambda^2$ ;

$$\mu = (6.00 \times 10^{-3} \text{ kg})/(8.00 \text{ m})$$
$$A = \left(\frac{2\lambda^2 P_{\text{av}}}{4\pi^2 v^3 \mu}\right)^{1/2} = 7.07 \text{ cm}$$

**(b) EVALUATE:**  $P_{av} \sim v^3$  so doubling v increases  $P_{av}$  by a factor of 8.

$$P_{\rm av} = 8(50.0 \text{ W}) = 400.0 \text{ W}$$

**15.70. IDENTIFY:** The wave moves in the +x direction with speed v, so to obtain y(x,t) replace x with x - vt in the expression for y(x,0).

**SET UP:** P(x,t) is given by Eq. (15.21).

**EXECUTE:** (a) The wave pulse is sketched in Figure 15.70.

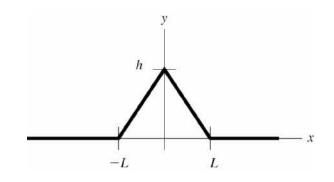
(b)

$$y(x,t) = \begin{cases} 0 & \text{for } (x-vt) < -L \\ h(L+x-vt)/L & \text{for } -L < (x-vt) < 0 \\ h(L-x+vt)/L & \text{for } 0 < (x-vt) < L \\ 0 & \text{for } (x-vt) > L \end{cases}$$

(c) From Eq. (15.21):

$$P(x,t) = -F \frac{\partial y(x,t)}{\partial x} \frac{\partial y(x,t)}{\partial t} = \begin{cases} -F(0)(0) = 0 & \text{for } (x-vt) < -L \\ -F(h/L)(-hv/L) = Fv(h/L)^2 & \text{for } -L < (x-vt) < 0 \\ -F(-h/L)(hv/L) = Fv(h/L)^2 & \text{for } 0 < (x-vt) < L \\ -F(0)(0) = 0 & \text{for } (x-vt) > L \end{cases}$$

Thus the instantaneous power is zero except for -L < (x - vt) < L, where it has the constant value  $Fv(h/L)^2$ . **EVALUATE:** For this pulse the transverse velocity  $v_y$  is constant in magnitude and has opposite sign on either side of the peak of the pulse.



#### Figure 15.70

**15.71. IDENTIFY:** Draw the graphs specified in part (a).

SET UP: When y(x,t) is a maximum, the slope  $\frac{\partial y}{\partial x}$  is zero. The slope has maximum magnitude when y(x,t) = 0.

**EXECUTE:** (a) The graph is sketched in Figure 15.71a.

(b) The power is a maximum where the displacement is zero, and the power is a minimum of zero when the magnitude of the displacement is a maximum.

(c) The energy flow is always in the same direction.

(d) In this case,  $\frac{\partial y}{\partial x} = -kA\sin(kx + \omega t)$  and Eq. (15.22) becomes  $P(x,t) = -Fk\omega A^2 \sin^2(kx + \omega t)$ . The power is now negative (energy flows in the -x-direction), but the qualitative relations of part (b) are unchanged.

The graph is sketched in Figure 15.71b.

**EVALUATE:**  $\cos\theta$  and  $\sin\theta$  are 180° out of phase, so for fixed *t*, maximum *y* corresponds to zero *P* and y = 0 corresponds to maximum *P*.

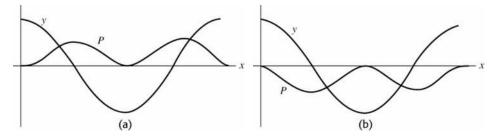


Figure 15.71

**15.72. IDENTIFY:** The time between positions 1 and 5 is equal to T/2.  $v = f\lambda$ . The velocity of points on the string is given by Eq. (15.9).

**SET UP:** Four flashes occur from position 1 to position 5, so the elapsed time is  $4\left(\frac{60 \text{ s}}{5000}\right) = 0.048 \text{ s}$ . The

figure in the problem shows that  $\lambda = L = 0.500$  m. At point P the amplitude of the standing wave is 1.5 cm. **EXECUTE:** (a) T/2 = 0.048 s and T = 0.096 s. f = 1/T = 10.4 Hz.  $\lambda = 0.500$  m.

(b) The fundamental standing wave has nodes at each end and no nodes in between. This standing wave has one additional node. This is the 1st overtone and 2nd harmonic.

(c)  $v = f \lambda = (10.4 \text{ Hz})(0.500 \text{ m}) = 5.20 \text{ m/s}.$ 

(d) In position 1, point P is at its maximum displacement and its speed is zero. In position 3, point P is passing through its equilibrium position and its speed is  $v_{\text{max}} = \omega A = 2\pi f A = 2\pi (10.4 \text{ Hz})(0.015 \text{ m}) = 0.980 \text{ m/s}.$ 

(e) 
$$v = \sqrt{\frac{F}{\mu}} = \sqrt{\frac{FL}{m}}$$
 and  $m = \frac{FL}{v^2} = \frac{(1.00 \text{ N})(0.500 \text{ m})}{(5.20 \text{ m/s})^2} = 18.5 \text{ g}.$ 

**EVALUATE:** The standing wave is produced by traveling waves moving in opposite directions. Each point on the string moves in SHM, and the amplitude of this motion varies with position along the string.

- 15.73. IDENTIFY and SET UP: There is a node at the post and there must be a node at the clothespin. There could be additional nodes in between. The distance between adjacent nodes is λ/2, so the distance between any two nodes is n(λ/2) for n = 1, 2, 3, ... This must equal 45.0 cm, since there are nodes at the post and clothespin. Use this in Eq. (15.1) to get an expression for the possible frequencies f. EXECUTE: 45.0 cm = n(λ/2), λ = v/f, so f = n[v/(90.0 cm)] = (0.800 Hz)n, n = 1, 2, 3, ...
  EVALUATE: Higher frequencies have smaller wavelengths, so more node-to-node segments fit between
- **15.74. IDENTIFY:** The displacement of the string at any point is  $y(x,t) = (A_{SW} \sin kx) \sin \omega t$ . For the fundamental mode  $\lambda = 2L$ , so at the midpoint of the string  $\sin kx = \sin(2\pi/\lambda)(L/2) = 1$ , and  $y = A_{SW} \sin \omega t$ . The transverse velocity is  $v_y = \partial y/\partial t$  and the transverse acceleration is  $a_y = \partial v_y/\partial t$ .

SET UP: Taking derivatives gives  $v_y = \frac{\partial y}{\partial t} = \omega A_{SW} \cos \omega t$ , with maximum value  $v_{y, \text{max}} = \omega A_{SW}$ , and  $\partial y$ .

$$a_y = \frac{\partial v_y}{\partial t} = -\omega^2 A_{\text{SW}} \sin \omega t$$
, with maximum value  $a_{y, \text{max}} = \omega^2 A_{\text{SW}}$ .

EXECUTE:  $\omega = a_{v. \text{ max}} / v_{v. \text{ max}} = (8.40 \times 10^3 \text{ m/s}^2) / (3.80 \text{ m/s}) = 2.21 \times 10^3 \text{ rad/s}$ , and then

 $A_{\rm SW} = v_{\nu, \rm max} / \omega = (3.80 \text{ m/s}) / (2.21 \times 10^3 \text{ rad/s}) = 1.72 \times 10^{-3} \text{ m}.$ 

**(b)**  $v = \lambda f = (2L)(\omega/2\pi) = L\omega/\pi = (0.386 \text{ m})(2.21 \times 10^3 \text{ rad/s})/\pi = 272 \text{ m/s}.$ 

**EVALUATE:** The maximum transverse velocity and acceleration will have different (smaller) values at other points on the string.

**15.75. IDENTIFY:** Carry out the derivation as done in the text for Eq. (15.28). The transverse velocity is  $v_v = \partial y/\partial t$  and the transverse acceleration is  $a_v = \partial v_v/\partial t$ .

(a) SET UP: For reflection from a free end of a string the reflected wave is *not* inverted, so  $y(x, t) = y_1(x, t) + y_2(x, t)$ , where

 $y_1(x, t) = A\cos(kx + \omega t)$  (traveling to the left)

 $y_2(x, t) = A\cos(kx - \omega t)$  (traveling to the right)

Thus 
$$y(x, t) = A[\cos(kx + \omega t) + \cos(kx - \omega t)].$$

**EXECUTE:** Apply the trig identity  $\cos(a \pm b) = \cos a \cos b \mp \sin a \sin b$  with a = kx and  $b = \omega t$ .

 $\cos(kx + \omega t) = \cos kx \cos \omega t - \sin kx \sin \omega t$  and

 $\cos(kx - \omega t) = \cos kx \cos \omega t + \sin kx \sin \omega t.$ 

Then  $y(x,t) = (2A\cos kx)\cos \omega t$  (the other two terms cancel)

(b) For x = 0,  $\cos kx = 1$  and  $y(x, t) = 2A\cos \omega t$ . The amplitude of the simple harmonic motion at x = 0 is 2*A*, which is the maximum for this standing wave, so x = 0 is an antinode.

(c)  $y_{\text{max}} = 2A$  from part (b).

the post and clothespin.

$$v_y = \frac{\partial y}{\partial t} = \frac{\partial}{\partial t} [(2A\cos kx)\cos \omega t] = 2A\cos kx \frac{\partial \cos \omega t}{\partial t} = -2A\omega \cos kx \sin \omega t.$$
  
At  $x = 0$ ,  $v_y = -2A\omega \sin \omega t$  and  $(v_y)_{\text{max}} = 2A\omega$ 

$$a_{y} = \frac{\partial^{2} y}{\partial t^{2}} = \frac{\partial v_{y}}{\partial t} = -2A\omega\cos kx \frac{\partial\sin\omega t}{\partial t} = -2A\omega^{2}\cos kx\cos\omega t$$

At x = 0,  $a_y = -2A\omega^2 \cos \omega t$  and  $(a_y)_{\text{max}} = 2A\omega^2$ .

**EVALUATE:** The expressions for  $(v_y)_{max}$  and  $(a_y)_{max}$  are the same as at the antinodes for the standing wave of a string fixed at both ends.

# **15.76. IDENTIFY:** The standing wave is given by Eq. (15.28). **SET UP:** At an antinode, $\sin kx = 1$ . $v_{y,\max} = \omega A$ . $a_{y,\max} = \omega^2 A$ . **EXECUTE:** (a) $\lambda = v/f = (192.0 \text{ m/s})/(240.0 \text{ Hz}) = 0.800 \text{ m}$ , and the wave amplitude is $A_{\text{SW}} = 0.400 \text{ cm}$ . The amplitude of the motion at the given points is

(i)  $(0.400 \text{ cm})\sin(\pi) = 0$  (a node) (ii)  $(0.400 \text{ cm})\sin(\pi/2) = 0.400 \text{ cm}$  (an antinode)

(iii) (0.400 cm)  $\sin(\pi/4) = 0.283$  cm

(b) The time is half of the period, or  $1/(2f) = 2.08 \times 10^{-3}$  s.

(c) In each case, the maximum velocity is the amplitude multiplied by  $\omega = 2\pi f$  and the maximum

acceleration is the amplitude multiplied by  $\omega^2 = 4\pi^2 f^2$ :

(i) 0, 0; (ii) 6.03 m/s,  $9.10 \times 10^3$  m/s<sup>2</sup>; (iii) 4.27 m/s,  $6.43 \times 10^3$  m/s<sup>2</sup>.

**EVALUATE:** The amplitude, maximum transverse velocity, and maximum transverse acceleration vary along the length of the string. But the period of the simple harmonic motion of particles of the string is the same at all points on the string.

**15.77. IDENTIFY:** The standing wave frequencies are given by  $f_n = n \left(\frac{v}{2L}\right)$ .  $v = \sqrt{F/\mu}$ . Use the density of steel

to calculate  $\mu$  for the wire.

SET UP: For steel,  $\rho = 7.8 \times 10^3 \text{ kg/m}^3$ . For the first overtone standing wave, n = 2.

EXECUTE: 
$$v = \frac{2Lf_2}{2} = (0.550 \text{ m})(311 \text{ Hz}) = 171 \text{ m/s}.$$
 The volume of the wire is  $V = (\pi r^2)L$ .  $m = \rho V$  so  
 $\mu = \frac{m}{L} = \frac{\rho V}{L} = \rho \pi r^2 = (7.8 \times 10^3 \text{ kg/m}^3) \pi (0.57 \times 10^{-3} \text{ m})^2 = 7.96 \times 10^{-3} \text{ kg/m}.$  The tension is  
 $F = \mu v^2 = (7.96 \times 10^{-3} \text{ kg/m})(171 \text{ m/s})^2 = 233 \text{ N}.$ 

EVALUATE: The tension is not large enough to cause much change in length of the wire.

**15.78. IDENTIFY:** The mass and breaking stress determine the length and radius of the string.  $f_1 = \frac{v}{2L}$ , with  $v = \sqrt{\frac{F}{\mu}}$ .

SET UP: The tensile stress is  $F/\pi r^2$ . EXECUTE: (a) The breaking stress is  $\frac{F}{\pi r^2} = 7.0 \times 10^8 \text{ N/m}^2$  and the maximum tension is F = 900 N, so solving for r gives the minimum radius  $r = \sqrt{\frac{900 \text{ N}}{\pi (7.0 \times 10^8 \text{ N/m}^2)}} = 6.4 \times 10^{-4} \text{ m}$ . The mass and density are

fixed,  $\rho = \frac{M}{\pi r^2 L}$ . so the minimum radius gives the maximum length

$$L = \frac{M}{\pi r^2 \rho} = \frac{4.0 \times 10^{-3} \text{ kg}}{\pi (6.4 \times 10^{-4} \text{ m})^2 (7800 \text{ kg/m}^3)} = 0.40 \text{ m}$$

(b) The fundamental frequency is  $f_1 = \frac{1}{2L}\sqrt{\frac{F}{\mu}} = \frac{1}{2L}\sqrt{\frac{F}{M/L}} = \frac{1}{2}\sqrt{\frac{F}{ML}}$ . Assuming the maximum length of the string is free to vibrate, the highest fundamental frequency occurs when F = 900 N and

$$f_1 = \frac{1}{2} \sqrt{\frac{900 \text{ N}}{(4.0 \times 10^{-3} \text{ kg})(0.40 \text{ m})}} = 375 \text{ Hz}$$

**EVALUATE:** If the radius was any smaller the breaking stress would be exceeded. If the radius were greater, so the stress was less than the maximum value, then the length would be less to achieve the same total mass.

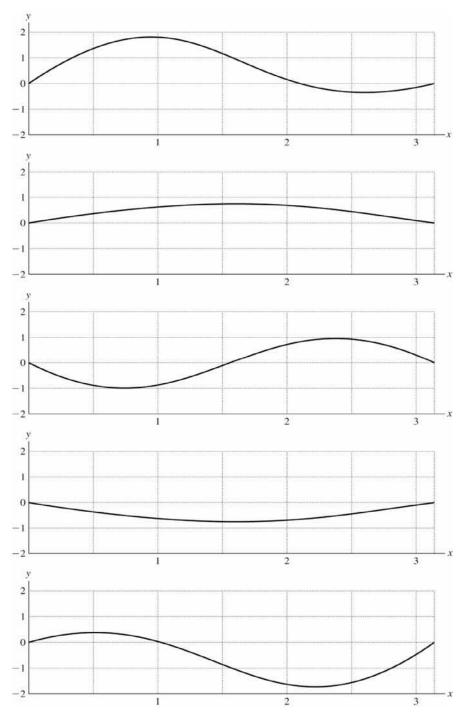
**15.79. IDENTIFY:** At a node, y(x,t) = 0 for all t.  $y_1 + y_2$  is a standing wave if the locations of the nodes don't depend on t. **SET UP:** The string is fixed at each end so for all harmonics the ends are nodes. The second harmonic is the first overtone and has one additional node.

**EXECUTE:** (a) The fundamental has nodes only at the ends, x = 0 and x = L. (b) For the second harmonic, the wavelength is the length of the string, and the nodes are at

$$x = 0, x = L/2 \text{ and } x = L$$

(c) The graphs are sketched in Figure 15.79.

(d) The graphs in part (c) show that the locations of the nodes and antinodes between the ends vary in time. **EVALUATE:** The sum of two standing waves of different frequencies is not a standing wave.





**15.80. IDENTIFY:**  $f_1 = \frac{v}{2L}$ . The buoyancy force *B* that the water exerts on the object reduces the tension in the wire.  $B = \rho_{\text{fluid}} V_{\text{submerged}} g$ .

**SET UP:** For aluminum,  $\rho_a = 2700 \text{ kg/m}^3$ . For water,  $\rho_w = 1000 \text{ kg/m}^3$ . Since the sculpture is completely submerged,  $V_{\text{submerged}} = V_{\text{object}} = V$ .

© Copyright 2012 Pearson Education, Inc. All rights reserved. This material is protected under all copyright laws as they currently exist. No portion of this material may be reproduced, in any form or by any means, without permission in writing from the publisher.

EXECUTE: (a) *L* is constant, so  $\frac{f_{\text{air}}}{v_{\text{air}}} = \frac{f_{\text{W}}}{v_{\text{W}}}$  and the fundamental frequency when the sculpture is

submerged is 
$$f_{\rm w} = f_{\rm air} \left( \frac{v_{\rm w}}{v_{\rm air}} \right)$$
, with  $f_{\rm air} = 250.0$  Hz.  $v = \sqrt{\frac{F}{\mu}}$  so  $\frac{v_{\rm w}}{v_{\rm air}} = \sqrt{\frac{F_{\rm w}}{F_{\rm air}}}$ . When the sculpture is in

air,  $F_{air} = w = mg = \rho_a Vg$ . When the sculpture is submerged in water,  $F_w = w - B = (\rho_a - \rho_w)Vg$ .

$$\frac{v_{\rm w}}{v_{\rm air}} = \sqrt{\frac{\rho_{\rm a} - \rho_{\rm w}}{\rho_{\rm a}}}$$
 and  $f_{\rm w} = (250.0 \text{ Hz}) \sqrt{1 - \frac{1000 \text{ kg/m}^3}{2700 \text{ kg/m}^3}} = 198 \text{ Hz}$ 

(b) The sculpture has a large mass and therefore very little displacement.

EVALUATE: We have neglected the buoyant force on the wire itself.

**15.81. IDENTIFY:** When the rock is submerged in the liquid, the buoyant force on it reduces the tension in the wire supporting it. This in turn changes the frequency of the fundamental frequency of the vibrations of the wire. The buoyant force depends on the density of the liquid (the target variable). The vertical forces on the rock balance in both cases, and the buoyant force is equal to the weight of the liquid displaced by the rock (Archimedes's principle).

**SET UP:** The wave speed is 
$$v = \sqrt{\frac{F}{\mu}}$$
 and  $v = f\lambda$ .  $B = \rho_{\text{liq}}V_{\text{rock}}g$ .  $\Sigma F_y = 0$ .

EXECUTE:  $\lambda = 2L = 6.00 \text{ m}$ . In air,  $v = f \lambda = (42.0 \text{ Hz})(6.00 \text{ m}) = 252 \text{ m/s}$ .  $v = \sqrt{\frac{F}{\mu}}$  so

$$\mu = \frac{F}{v^2} = \frac{164.0 \text{ N}}{(252 \text{ m/s})^2} = 0.002583 \text{ kg/m}. \text{ In the liquid, } v = f\lambda = (28.0 \text{ Hz})(6.00 \text{ m}) = 168 \text{ m/s}.$$

$$F = \mu v^2 = (0.002583 \text{ kg/m})(168 \text{ m/s})^2 = 72.90 \text{ N}. F + B - mg = 0.$$

$$B = mg - F = 164.0 \text{ N} - 72.9 \text{ N} = 91.10 \text{ N}. \text{ For the rock, } V = \frac{m}{\rho} = \frac{(164.0 \text{ N}/9.8 \text{ m/s}^2)}{3200 \text{ kg/m}^3} = 5.230 \times 10^{-3} \text{ m}^3.$$

$$B = \rho_{\text{liq}} V_{\text{rock}} g \text{ and } \rho_{\text{liq}} = \frac{B}{V_{\text{rock}} g} = \frac{91.10 \text{ N}}{(5.230 \times 10^{-3} \text{ m}^3)(9.8 \text{ m/s}^2)} = 1.78 \times 10^3 \text{ kg/m}^3.$$

EVALUATE: This liquid has a density 1.78 times that of water, which is rather dense but not impossible.
15.82. IDENTIFY: Compute the wavelength from the length of the string. Use Eq. (15.1) to calculate the wave speed and then apply Eq. (15.13) to relate this to the tension.

(a) SET UP: The tension F is related to the wave speed by  $v = \sqrt{F/\mu}$  (Eq. (15.13)), so use the information given to calculate v.

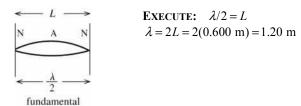


Figure 15.82

 $v = f \lambda = (65.4 \text{ Hz})(1.20 \text{ m}) = 78.5 \text{ m/s}$ 

 $\mu = m/L = 14.4 \times 10^{-3} \text{ kg}/0.600 \text{ m} = 0.024 \text{ kg/m}$ 

Then  $F = \mu v^2 = (0.024 \text{ kg/m})(78.5 \text{ m/s})^2 = 148 \text{ N}.$ 

**(b)** SET UP:  $F = \mu v^2$  and  $v = f \lambda$  give  $F = \mu f^2 \lambda^2$ .

 $\mu$  is a property of the string so is constant.

 $\lambda$  is determined by the length of the string so stays constant.

 $\mu$ ,  $\lambda$  constant implies  $F/f^2 = \mu \lambda^2 = \text{constant}$ , so  $F_1/f_1^2 = F_2/f_2^2$ .

EXECUTE: 
$$F_2 = F_1 \left(\frac{f_2}{f_1}\right)^2 = (148 \text{ N}) \left(\frac{73.4 \text{ Hz}}{65.4 \text{ Hz}}\right)^2 = 186 \text{ N}.$$

The percent change in F is  $\frac{F_2 - F_1}{F_1} = \frac{186 \text{ N} - 148 \text{ N}}{148 \text{ N}} = 0.26 = 26\%.$ 

**EVALUATE:** The wave speed and tension we calculated are similar in magnitude to values in the examples. Since the frequency is proportional to  $\sqrt{F}$ , a 26% increase in tension is required to produce a 13% increase in the frequency.

**15.83. IDENTIFY:** Stress is F/A, where F is the tension in the string and A is its cross-sectional area.

**SET UP:**  $A = \pi r^2$ . For a string fixed at each end,  $f_1 = \frac{v}{2L} = \frac{1}{2L}\sqrt{\frac{F}{\mu}} = \frac{1}{2}\sqrt{\frac{F}{mL}}$ .

**EXECUTE:** (a) The cross-section area of the string would be  $A = (900 \text{ N})/(7.0 \times 10^8 \text{ Pa}) = 1.29 \times 10^{-6} \text{ m}^2$ , corresponding to a radius of 0.640 mm. The length is the volume divided by the area, and the volume is  $V = m/\rho$ , so

$$L = \frac{V}{A} = \frac{m/\rho}{A} = \frac{(4.00 \times 10^{-3} \text{ kg})}{(7.8 \times 10^{3} \text{ kg/m}^{3})(1.29 \times 10^{-6} \text{ m}^{2})} = 0.40 \text{ m}.$$

(**b**) For the maximum tension of 900 N,  $f_1 = \frac{1}{2} \sqrt{\frac{900 \text{ N}}{(4.00 \times 10^{-3} \text{ kg})(0.40 \text{ m})}} = 375 \text{ Hz}$ , or 380 Hz to two

figures.

**EVALUATE:** The string could be shorter and thicker. A shorter string of the same mass would have a higher fundamental frequency.

**15.84. IDENTIFY:** Apply  $\Sigma F_y = 0$  to segments of the cable. The forces are the weight of the diver, the weight of the segment of the cable, the tension in the cable and the buoyant force on the segment of the cable and on the diver.

SET UP: The buoyant force on an object of volume V that is completely submerged in water is  $B = \rho_{\text{water}} V g$ .

EXECUTE: (a) The tension is the difference between the diver's weight and the buoyant force,  $F = (m - \rho_{water}V)g = (120 \text{ kg} - (1000 \text{ kg/m}^3)(0.0800 \text{ m}^3))(9.80 \text{ m/s}^2) = 392 \text{ N}.$ 

(b) The increase in tension will be the weight of the cable between the diver and the point at x, minus the buoyant force. This increase in tension is then

 $(\mu x - \rho(Ax))g = (1.10 \text{ kg/m} - (1000 \text{ kg/m}^3)\pi(1.00 \times 10^{-2} \text{ m})^2)(9.80 \text{ m/s}^2)x = (7.70 \text{ N/m})x$ . The tension as a function of x is then F(x) = (392 N) + (7.70 N/m)x.

(c) Denote the tension as  $F(x) = F_0 + ax$ , where  $F_0 = 392$  N and a = 7.70 N/m. Then the speed of

transverse waves as a function of x is  $v = \frac{dx}{dt} = \sqrt{(F_0 + ax)/\mu}$  and the time t needed for a wave to reach the

surface is found from  $t = \int dt = \int \frac{dx}{dx/dt} = \int \frac{\sqrt{\mu}}{\sqrt{F_0 + ax}} dx.$ 

Let the length of the cable be L, so  $t = \sqrt{\mu} \int_0^L \frac{dx}{\sqrt{F_0 + ax}} = \sqrt{\mu} \frac{2}{a} \sqrt{F_0 + ax} \Big|_0^L = \frac{2\sqrt{\mu}}{a} (\sqrt{F_0 + aL} - \sqrt{F_0}).$ 

$$t = \frac{2\sqrt{1.10 \text{ kg/m}}}{7.70 \text{ N/m}} (\sqrt{392 \text{ N} + (7.70 \text{ N/m})(100 \text{ m})} - \sqrt{392 \text{ N}}) = 3.89 \text{ s}.$$

**EVALUATE:** If the weight of the cable and the buoyant force on the cable are neglected, then the tension would have the constant value calculated in part (a). Then  $v = \sqrt{\frac{F}{\mu}} = \sqrt{\frac{392 \text{ N}}{1.10 \text{ kg/m}}} = 18.9 \text{ m/s}$  and  $t = \frac{L}{v} = 5.29 \text{ s}.$ 

The weight of the cable increases the tension along the cable and the time is reduced from this value.

15.85. **IDENTIFY:** Carry out the analysis specified in the problem.

> SET UP: The kinetic energy of a very short segment  $\Delta x$  is  $\Delta K = \frac{1}{2}(\Delta m)v_y^2$ .  $v_y = \frac{\partial y}{\partial t}$ . The work done by the tension is F times the increase in length of the segment. Let the potential energy be zero when the segment is unstretched.

EXECUTE: **(a)** 
$$u_{\rm k} = \frac{\Delta K}{\Delta x} = \frac{(1/2)\Delta m v_y^2}{\Delta m/\mu} = \frac{1}{2}\mu \left(\frac{\partial y}{\partial t}\right)^2$$
.  
**(b)**  $\frac{\partial y}{\partial t} = \omega A \sin(kx - \omega t)$  and so  $u_{\rm k} = \frac{1}{2}\mu\omega^2 A^2 \sin^2(kx - \omega t)$ .

(c) The piece has width  $\Delta x$  and height  $\Delta x \frac{\partial y}{\partial x}$ , and so the length of the piece is

$$\left((\Delta x)^2 + \left(\Delta x \frac{\partial y}{\partial x}\right)^2\right)^{1/2} = \Delta x \left(1 + \left(\frac{\partial y}{\partial x}\right)^2\right)^{1/2} \approx \Delta x \left[1 + \frac{1}{2}\left(\frac{\partial y}{\partial x}\right)^2\right], \text{ where the relation given in the hint has been used.}$$

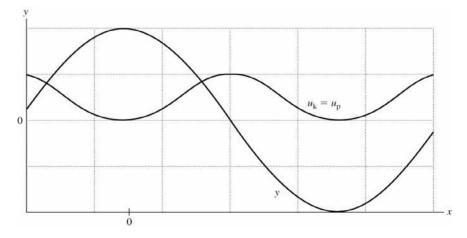
(d) 
$$u_{p} = F \frac{\Delta x \left[ 1 + \frac{1}{2} (\partial y / \partial x)^{2} \right] - \Delta x}{\Delta x} = \frac{1}{2} F \left( \frac{\partial y}{\partial x} \right)^{2}$$
.  
(e)  $\frac{\partial y}{\partial x} = -kA \sin(kx - \omega t)$ , and so  $u_{p} = \frac{1}{2} Fk^{2} A^{2} \sin^{2}(kx - \omega t)$ .

(f) Comparison with the result of part (c) with  $k^2 = \omega^2/v^2 = \omega^2 \mu/F$  shows that for a sinusoidal wave  $u_{\rm k} = u_{\rm p}$ .

(g) The graph is given in Figure 15.85. In this graph,  $u_k$  and  $u_p$  coincide, as shown in part (f). At y = 0, the string is stretched the most, and is moving the fastest, so  $u_k$  and  $u_p$  are maximized. At the extremes of y, the string is unstretched and is not moving, so  $u_k$  and  $u_p$  are both at their minimum of zero.

(**h**) 
$$u_{\rm k} + u_{\rm p} = Fk^2 A^2 \sin^2(kx - \omega t) = Fk(\omega/\nu) A^2 \sin^2(kx - \omega t) = \frac{P}{\nu}$$
.

**EVALUATE:** The energy density travels with the wave, and the rate at which the energy is transported is the product of the density per unit length and the speed.



**Figure 15.85**